DISTRICT SECURITY RENOVATIONS

Technology Request for Bid

Anchor Bay School District



SECTION 00 01 10 TABLE OF CONTENTS

DIVISION 00 - BIDDING AND CONTRACT REQURIEMENTS

- Section Description
- 00 01 01 Cover Page
- 00 01 10 Table of Contents
- 00 11 16 Invitation to Bid
- 00 40 00 Bid Forms
- 00 21 13 Instructions to Bidders
- 00 65 00 Contract Close-out

DIVISION 27 - TECHNOLOGY SYSTEMS

<u>Section</u>	<u>Description</u>
27 21 00	Low Voltage Cabling
27 22 19	Servers, SAN, Data Center Equipment

DIVISION 28 – ELECTRONIC SAFETY & SECURITY

<u>Section</u>	<u>Description</u>
28 20 00	Video Monitoring Equipment

APPENDICES

<u>Section</u>	<u>Description</u>
А	Building Diagrams
В	Camera Schedule

END OF SECTION

SECTION 00 11 16 INVITATION TO BID

PART 1 - GENERAL

1.01 WORK INCLUDED: DISTRICT SECURITY RENOVATIONS

- A. Anchor Bay School District (Owner) is seeking bids for low voltage cabling, video monitoring and server equipment and installation. Proposed systems shall be configured and installed to service Owner's needs across multiple instructional facilities, and as described herein.
- B. Project: DISTRICT SECURITY RENOVATIONS
- C. Owner: Anchor Bay School District 5201 County Line Road Casco Township, Michigan 48064
- D. Designer: Communications by Design, Inc.
- E. Sites of Work:
 - Administration Center / MacDonald Elementary School 5201 County Line Road Casco Township, Michigan 48064
 - Anchor Bay High School 6319 County Line Road Fair Haven, Michigan 48023
 - Aquatic Center 52401 Ashley New Baltimore, Michigan 48047
 - Ashley Elementary 52347 Ashley New Baltimore, Michigan 48047
 - Early Childhood Center
 52680 Washington Street
 New Baltimore, Michigan 48047
 - Great Oaks Elementary 32900 24 Mile Road Chesterfield Township, Michigan 48047

- Lighthouse Elementary 51880 Washington Street New Baltimore, Michigan 48047
- Lottie Elementary 33700 Hooker New Baltimore, Michigan 48047
- 9. Maconce Elementary 6033 Church Road Ira, Michigan 48023
- 10. Maintenace / Transportation / Operations 51890 Washington New Baltimore, Michigan 48047
- Middle School North
 52805 Ashley Street
 New Baltimore, Michigan 48047
- 12. Middle School South18650 SugarbushNew Baltimore, Michigan 48047
- 13. Naldrett Elementary47800 SugarbushNew Baltimore, Michigan 48047

1.02 GENERAL DESCRIPTION OF PROJECT SEQUENCE

- A. Sequences and dates specified herein are for information only and indicate the plan and intent of the Owner. Actual dates shall be established based on final award of project.
- B. Sequence of operations shall be established by the Contractor within the guidelines established by the Owner as required to meet schedules.
- C. Schedule:
 - 1. Request for Bid Distributed: March 25, 2024
 - 2. Pre-Bid Meeting: April 2, 2024 at 11:30am
 - 3. Intent to Bids Due: April 4, 2024 by 5:00pm
 - 4. Question and Clarification Deadline: April 5, 2024 by 5:00pm
 - 5. Public Bids Due: April 17, 2024 at 1:30pm

1.03 TYPES OF BIDS

A. Bids shall be submitted in total and with required detail for each item bid and as is required herein and include all portions of the work identified for the individual bid package as specified herein. Bids shall be made on unaltered bid forms as included herein. Bidder shall fill in all blank spaces and the bid shall be signed by a legal officer or agent authorized to bind the bidder to a contract.

1.04 PRE-BID CONFERENCE

- A. A pre-bid conference will be held. A discussion of the project and review of bid documents will be followed by a site review and an opportunity to ask questions. Attendance is <u>highly encouraged</u> for all contractors interested in bidding on any components or portions of this project. Attendance at the pre-bid conference will be a factor considered during evaluation of bids.
- B. Date: April 2, 2024 at 11:30am
- C. Location: Administration Office Conference Room
- D. Any drawings identified in the table of contents herein will be distributed and reviewed at this conference.
- E. Physical building inspections of sites of work will be provided for at this time.

1.05 TIME AND PLACE OF BID RECEPTION

- A. Physically sealed bids for the base bid work will be received at the district office and read aloud at a public opening. Bids arriving after the appointed time as determined by the Owner's representative conducting the public opening, shall be returned unopened. Bids will be accepted beginning forty-eight (48) hours prior to the appointed opening time provided they are in sealed packages and addressed as specified herein.
- B. Bid Receipt Deadline: April 17, 2024 at 1:30pm
- C. Bid Opening Location: Administration Center
- D. Faxed or electronically delivered bids will not be accepted.

1.06 EXAMINATION AND PROCUREMENT OF DOCUMENTS

A. Specifications and any relevant Drawings may be obtained from the Technology Designer. Contractors may obtain copies by documented request to Communications by Design, Attn: Rebecca Szilagy. Requests may be made by:

- 1. Writing 4101 Sparks Drive SE Grand Rapids, MI 49546
- 2. Email <u>rszilagy@cbdconsulting.com</u>

1.07 BID SECURITY

- A. Bid security equal to five percent (5%) of the total bid amount, must accompany each base bid in accordance with the Instruction to Bidders.
- B. Bid security shall be either a Bid Bond issued by a company licensed in the State of Michigan to furnish bid security or Certified Check made payable to the Owner.

1.08 PERFORMANCE BOND COVERAGE

A. Selected Contractor(s) will be required to provide a performance bond and payment bond in an amount equal to one hundred percent (100%) of the bid amount including any accepted alternates at the Owner's discretion. Such bonds shall be issued by surety licensed by the State of Michigan and acceptable to the Owner.

1.09 OWNER'S RIGHT TO REJECT BIDS

- A. The Owner reserves the right to reject any and/or all bids. The Owner reserves the right to accept a bid, or portion thereof by issuance of a valid purchase order within ninety (90) calendar days following the bid opening. No bids may be withdrawn during this time without the specific approval of the Owner.
- B. Withdrawal of any Bids after the opening time without specific approval by Owner may result in forfeiture of required bid security by Bidder.

1.10 DEFINITIONS

- A. "Owner" is intended to mean Anchor Bay School District a general powers school district.
- B. For purposes of this project, the terms "Architect", "Engineer" and "Designer" are used synonymously to refer to Communications by Design, Inc., a Michigan Corporation.
- C. The term "Bidder" refers to any organization properly and accurately submitting a complete "Intent to Bid Form" prior to the required time specified herein and subsequently properly submitting completed set of bid documents as specified herein.

- D. The term "Contractor" herein is a reference to the firm(s) eventually selected by the Owner to provide the intended system(s), or any portion thereof, and fulfill the terms of the contract.
- E. The term Contract is a reference to the collective set of documents, drawings, diagrams, Owner's Purchase Order, Addenda and all other materials as provided for herein defining arrangement between Owner and Contractor.
- F. The term Addenda (or Addendum) are that portion of the Contract consisting of modifications, amendments, deletions or substitutions to the contract documents issued prior to the execution of the Contract.

END OF SECTION

SECTION 00300 BID FORMS

Intent to Bid Form

Complete and submit the following form if you have interest or intend to submit a Bid for this project. Unaltered and completed forms must be received on or before 5:00 PM on April 4, 2024. Only bidders returning a completed "Intent to Bid Form" will be directly notified of required addenda.

<u>Company Information</u> Name:	
Address Line1:	
Address Line2:	
City, State and Zip Code	
Primary Contact Information	
Name:	
Phone No.:	
Fax. No.:	
E-Mail Address:	

Portions of the bid for which you will be responding:

- Section 27 21 23 Low Voltage Cabling
 Section 27 22 19 Servers, SAN, Data Center Equipment
- □ Section 28 20 00 -- Video Monitoring Equipment

<u>Submit unaltered and completed form to:</u> Rebecca Szilagy Communications by Design, Inc. <u>rszilagy@cbdconsulting.com</u>

SEALED BID LABEL

Separate, or fold over, the label on the line below, and affix to the exterior of sealed container so information is clearly visible for Bid Submission. Ensure label is attached in a manner to prevent accidental removal or defacement. Label shall serve as sole identification for sealed bid at submission.

BID TO:	Anchor Bay School District Attention: Mr. Todd Rathbun 5201 County Line Road Casco Township, Michigan 48064
BID FROM:	
PROJECT:	DISTRICT SECURITY RENOVATIONS TECHNOLOGY BID #3036
INCLUDING ADDENDA:	Addendum No. Dated Addendum No. Dated
DUE:	April 17, 2024 at 1:30pm

BID FORM

BID TO:	Anchor Bay School Di		
	Attention: Mr. Todd R		
	5201 County Line Roa		
	Casco Township, Mich	agan 48064	
BID FROM:			
PROJECT:	DISTRICT SECURIT TECHNOLOGY BID		
work, and having e referenced, includin labor, material, equ	xamined the site and all applic ng, but not limited to, all adde	with all local conditions affecting the c able Bidding Documents herein, and he ada issued thereto, hereby propose to fur ervices required for proper completion of sum of:	erein rnish all
Bid Category	Title		
		Dollars (\$).
Said amount written above	constituting the Base Bid	``	
		Dollars (\$).
Said amount written above	e constituting the Base Bid		
Bid Category	Title		
		Dollars (\$).
Said amount written above	e constituting the Base Bid		

TAXES:

Bid sum includes all applicable taxes.

ALLOWANCES:

Base bid includes all applicable allowance cost(s) as set forth herein.

COST OF BONDS:

Bid sum includes cost of furnishing a Performance Bond and Labor and Material Payment Bond, each in the amount of one hundred percent (100%) of the bid.

ACKNOWLEDGEMENT OF ADDENDA:

The following addenda have been received, are hereby acknowledged, and their execution is included in both base bid and alternate bids herein.

Addendum No	Dated	Addendum No	Dated
ALTERNATES:			
Based bid amount n alternate bids as ma	y be selected, follow	decreased in accordance with e wing procedures stated herein. V etail on appropriate attachment(Voluntary Alternates shown
Mandatory Altern	ate (Video Monito	oring) – 5 Year Warranty	
Voluntary Alterna	te A		
Voluntary Alterna	te B		
Voluntary Alterna	te C		
PRINCIPAL SU	BCONTRACTO	RS	
As required herein,	the following Subco	ontractors are proposed to be us	sed for this project:
Legal Name:		Work Proposed	
Legal Name:		Work Proposed	

BID SECURITY:

Accompanying this Bid, as required herein, is a bid security in the form of Certified Check/Cashier's Check/Bidder's Bond in the amount of:

Dollars (\$)	,
bayable to the Owner, which it is agreed, shall be retained as liquidated damages, not as a	
enalty, by the Owner, if the undersigned fails to execute the Contract in conformity with the	
form of Contract incorporated and referenced herein and fails to furnish specified bonds within	
en (10) days after date of issuance of a Letter of Intent to the undersigned.	

Dollars (\$

If awarded the Contract, the undersigned agrees to commence work within ten (10) calendar days after date of issuance of a Purchase Order, which shall be considered as the notice to proceed, and agrees to complete the work in accordance with the schedule herein.

FAMILIAL DISCLOSURE:

Accompanying this Bid, as required herein, is a legally executed and notarized Michigan Familial Disclosure Statement.

EXCEPTIONS:

Bidder takes no exception to terms, conditions, specifications and/or any other requirements herein unless expressly noted, and specifically identified as provided for herein on unaltered Contract Exception form accompanying this Bid.

SIGNATORY AUTHORITY:

The undersigned certifies they are an authorized agent of the bidding entity, and legally able to bind the bidding entity to the terms, conditions and responsibilities of this, and all referenced bid documents. Furthermore, the undersigned acknowledges an understanding that non-compliance of this authority or any other bidding requirements may result in forfeiture of bid security and/or dismissal of consideration of bid submitted.

AGREEMENT:

The undersigned agree(s) to provide the post-bid information required within ten (10) days after notification of a Letter of Intent and to execute an agreement for work covered by this Bid on the Owner's standard Purchase Order for which terms and conditions are expanded to include all Bidding Documents and subsequent addenda issued thereto.

In submitting this bid, it is understood that the Owner reserves the right to reject any or all bids. It is further agreed that this bid is binding for a period of Ninety (90) days from the opening thereof.

Resp	Respectfully submitted,		
Date:			
Firm Name:			
By:			
Signed:			
Title:			
Official Address:			
Main Telephone Number:			
Primary Contact Name:			
Primary Contact Phone Number:			
Primary Contact Email Address:			

(If Corporation, affix Seal

<u>Michigan Familial Relationship Disclosure Statement</u>

In accordance with Section 1267 of Michigan Revised School Code this sworn and notarized statement of an authorized representative, discloses any familial relationship between the owner and/or any employee of the Bidder, and any member of the project Owner's governing Board(s) or Superintendent(s).

If any conflict of interest is discovered subsequent to submission of bid, written disclosure shall be submitted to the project Owner within seven (7) days of discovery. The project Owner reserves the right to immediately terminate any contract with Bidder upon notification of a conflict of interest. Upon such termination, the project Owner shall compensate Bidder only for the value of any goods or services provided to the Owner prior to such termination as determined by Designer.

(Check only one Box Below)

It is hereby acknowledged and certified by Bidder that <u>no</u> familial relationship exists between the owner or any employee of the Bidder and any member of the project Owner's governing Board(s) or Superintendent(s).

A familial relationship exists between the owner or an employee of the Bidder and a member of the project Owner's governing Board(s) or Superintendent(s). The person(s) and the relationship(s) are as follows:

Roard or Superintendent

Riddar

Dittaci	Doura of Supermienaem	
Bidder Authorized Representative:		
Bidder:		
Representative's Signature:		
Print or Type Name:		
Representative's Title:		
Subscribed and sworn this day of	. 2024.	
In the County of State		
Ву	Seel or Stomp:	
Notary Public Signature		
My commission expires on:		

<u>AFFIDAVIT OF COMPLIANCE – IRAN ECONOMIC SANCTIONS ACT</u> <u>Michigan Public Act No. 517 of 2012</u>

The undersigned, the owner or authorized officer of the below named contractor (the "Contractor"), pursuant to the compliance certification requirement provided in the <u>ANCHOR BAY SCHOOL</u> <u>DISTRICT</u> (the "School District") Request For Proposals For <u>Video Monitoring Renovations</u> (the "RFP"), hereby certifies, represents and warrants that the Contractor (including its officers, directors and employees) is not an "Iran linked business" within the meaning of the Iran Economic Sanctions Act, Michigan Public Act No. 517 of 2012 (the "Act"), and that in the event Contractor is awarded a contract as a result of the aforementioned RFP, the Contractor will not become an "Iran linked business" at any time during the course of performing the Work or any services under the contract.

The Contractor further acknowledges that any person who is found to have submitted a false certification is responsible for a civil penalty of not more than \$250,000.00 or 2 times the amount of the contract or proposed contract for which the false certification was made, whichever is greater, the cost of the School District's investigation, and reasonable attorney fees, in addition to the fine. Moreover, any person who submitted a false certification shall be ineligible to bid on a request for proposal for three (3) years from the date the it is determined that the person has submitted the false certification.

CONTRACTOR:

BIDDER'S FIRM NAME		
BY (SIGNATURE)		
PRINTED NAME AND TITLE		
STATE OF MICHIGAN)	
COUNTY OF)	
Subscribe and sworn before me	on this	Seal:
day of	, 20, a Notary Public	
in and for	County,	
Notary Public		
My Commission expires:		

REFERENCES

Customer name:		
Address:		
City/State/Zip:		
Contact name:	 	
Contact title:	 	
Phone:	 	
E-mail:	 	
Scope of project:	 	
ocope of project.	 	
Date of completion:	 	
Customer name:		
Address:		
City/State/Zip:	 	
Contact name:	 	
Contact title:	 	
Phone:	 	
E-mail:	 	
Scope of project:	 	
Date of completion:	 	
Customer name:		
Address:		
City/State/Zip:	 	
Contact name:		
Contact title:		
Phone:	 	
E-mail:		
Scope of project:		
Date of completion:		
p		

CONTRACT EXCEPTIONS

Check one Box

□ Bidder takes no exception to, and agrees to comply with all sections, terms, conditions and/or requirements of the Contract Documents.

□ Bidder proposes the following exceptions to the Contract Documents:

Paragraph Number	Explanation		

NOTE:

Exception(s) to any bid sections, terms, conditions and/or requirements deemed excessive for any reason by the Owner and/or Designer may result in disqualification of Bid.

SCHEDULE OF VALUES/BID FORM

(Bidder may submit version of only <u>this</u> form with slight variation. All information in this form is required. Form submitted must materially match below both in content and format. Electronic version of this form is required with bid package as <u>Microsoft Excel</u> compatible spreadsheet on USB Drive for each project section being bid. Failure to provide appropriate and complete SCHEDULE OF VALUES, as determined by the Owner and/or Designer, may result in disqualification of Bid.)

Bidder:

Bid Division: 27 21 00

ID	Qty	Part Number	Mfg and Description	Unit Cost	Unit Labor Cost	Total Proposed Cost
					1	
			PROJECT MANAGEMENT			
			TRAINING			
			BONDS AND INSURANCE			
			GRAND TOTAL			
			(Must match base bid)			

SCHEDULE OF VALUES/BID FORM

(Bidder may submit version of only <u>this</u> form with slight variation. All information in this form is required. Form submitted must materially match below both in content and format. Electronic version of this form is required with bid package as <u>Microsoft Excel</u> compatible spreadsheet on USB Drive for each project section being bid. Failure to provide appropriate and complete SCHEDULE OF VALUES, as determined by the Owner and/or Designer, may result in disqualification of Bid.)

Bidder:

Bid Division: 27 22 19

ID	Qty	Part Number	Mfg and Description	Unit Cost	Unit Labor Cost	Total Proposed Cost
	~		20 I			
			DDOIECT MANACEMENT			
			PROJECT MANAGEMENT TRAINING			
			BONDS AND INSURANCE			
			GRAND TOTAL			
			(Must match base bid)			

SCHEDULE OF VALUES/BID FORM

(Bidder may submit version of only <u>this</u> form with slight variation. All information in this form is required. Form submitted must materially match below both in content and format. Electronic version of this form is required with bid package as <u>Microsoft Excel</u> compatible spreadsheet on USB Drive for each project section being bid. Failure to provide appropriate and complete SCHEDULE OF VALUES, as determined by the Owner and/or Designer, may result in disqualification of Bid.)

Bidder:

Bid Division: 28 20 00

ID	Qty	Part Number	Mfg and Description	Unit Cost	Unit Labor Cost	Total Proposed Cost
ID	Qiy			COSI	COSI	Troposed Cost
			PROJECT MANAGEMENT			
			TRAINING			
			BONDS AND INSURANCE			
			GRAND TOTAL (Must match base bid)			

END OF SECTION

SECTION 00 21 13 INSTRUCTIONS TO BIDDERS

PART 1 - GENERAL

1.01 OWNERSHIP

A. Bidders prepare and provide bids without any cost to the Owner and/or Designer. Once opened, bids become the sole property of the Owner. Bidders have no claim to, or ownership of bids opened. Bids become subject to all legal statutes including, if applicable, United States and Michigan Freedom of Information Acts and related laws.

1.02 COMPLIANCE

- A. This document establishes the primary system(s) design configuration. The Bidder's bid response shall include all services, supplies, components and equipment required to provide a complete turnkey system(s) which meets or exceeds all specifications for each given bid item being proposed.
- B. Owner prefers to enter into a contract with a single bidder for all materials for completion of this project, but shall consider combinations of portions of bids from various bidders. If portions of separate bids are deemed compatible and compliant with the intent of the project, and a combination of partial bids is deemed to be in the Owner's best interest, and the Owner reasonably expects willing and compliant bidders will cooperate with others for the benefit of the Owner during implementation of the system, the Owner reserves the right to award portions of the project to multiple bidders which will cooperate to complete the work.
- C. By their response, Bidders agree to comply with all sections, terms, conditions and/or requirements of the contract documents except as expressly noted, and specifically identified by paragraph number on the unaltered Contract Exceptions Bid Form. Exceptions to any bid sections, terms, conditions and/or requirements deemed excessive by the Owner and/or Bid Coordinator may disqualify Bid.
- D. In compliance with the Freedom of Information Act (FOIA), the Owner shall make bid documents available for public review after issuance of purchase order to the successful bidder/s.
- E. In connection with the execution of this Contract, Contractor and any Subcontractors shall not discriminate against any employee or applicant for employment because of race, religion, color, sex, age, or national origin.

- F. Negligence in preparation, improper preparation, errors in, or omissions from Bids shall not relieve Bidder from fulfillment of any and all obligations and requirements of the Contract Documents.
- G. All Bid documents and worksheets must be completed in detail and submitted together on time.
- H. All documents constituting the entire present agreement shall be construed in accordance with and governed by the laws of the State of Michigan.
- I. Designer shall have authority for interpretation of Contract Documents. In the event terms, provisions or any other portion of the Contract Documents is/are in dispute, Designer shall have full and final authority to interpret the Contract Documents, and such interpretation shall be final and binding.
- J. In the event of a conflict between any terms or conditions in any of the documents comprising the entire present Agreement, the terms and conditions set forth in this document shall take precedence.

1.03 NOTICE AND RESPONSE

- A. Upon notification of Bidder being considered as a finalist, the Bidder shall provide to the Owner and Designer, within 48 hours, a current "Dunn and Bradstreet Supplier Evaluation Report" and other documentation as may be required of finalists herein and as requested by Owner and/or Bid Coordinator.
- B. Bidder shall provide timely response to all requests from Designer and/or Owner regarding clarification and/or elaboration concerning, but not limited to its Bid as may be deemed relevant by the Owner and/or Designer.

1.04 PROTECTION AND SAFETY

- A. Contractor shall continuously maintain adequate protection of all Work from damage and shall protect the Owner's property from injury or loss arising in connection with the execution of the Contract. Contractor shall make good any such damage, injury or loss, except such as may be directly caused by agents or employees of the Owner. The Contractor shall adequately protect adjacent property as required by law, by the Contract Documents, or as otherwise required, to cause no damage to them during the execution of the Contract. This requirement shall also apply to structures above and below ground as conditions of the site require.
- B. Contractor shall be solely responsible for, and have control over means, methods, techniques, sequences and procedures for initiating, maintaining and supervising all safety precautions and programs in connection with the performance of the contract. Contractor shall take all necessary precautions for the safety of employees and visitors on the site of the Project and shall comply with applicable provisions of federal, state, and municipal safety laws

and building codes to prevent accidents or injury to persons on, about, or adjacent to the premises where the Work is being performed. Contractor shall erect and properly maintain at all times, as required by the conditions and progress of the Work, all necessary safeguards for the protection of workers and the community.

C. Contractor shall vigorously defend any and all suits that may be brought against the Owner by any person and/or entity, whether in the employ of the Contractor or not, for damage to property, and/or injury or death to persons alleged or claimed to have been caused by or through the performance of work.

1.05 DRAWINGS DIAGRAMS AND ILLUSTRATIONS

- A. Drawings, Diagrams and Illustrations are diagrammatic in nature and indicate general arrangement and nature of systems and work included.
- B. Floor plan drawings are provided to assist the contractor in preparing documentation and reports as required herein.

PART 2 - MATERIALS

2.01 VOLUNTARY ALTERNATES AND SUBSTITUTION OF SPECIFIED PRODUCTS

- A. This Request for Bid describes a particular implementation. All Bids must provide pricing on the "base bid" as described herein. Voluntary alternatives providing comparable functionality with significant cost reduction and/or performance enhancement may be proposed. Voluntary alternatives are encouraged, but must be identified as "Voluntary Alternates" and detailed on unaltered Bid Forms contained herein. Voluntary Alternates may be further detailed and/or explained in attachments to the unaltered Bid Forms contained herein. Exceptions to the Request for Bid specifications must be clearly noted and explained for each Voluntary Alternate proposed.
- B. No substitutions of specified products may be made without specific prior authorization by Designer and Owner. Individual bid divisions herein contain particular information related to acceptable manufacturer and product requirements.
- C. Trade-in, equipment/license exchanges or other return allowances may be provided as a voluntary alternate. Trade-in, exchange or other return equipment allowances shall <u>not</u> be included in base bid amount.

PART 3 - EXECUTION

3.01 EXAMINATION OF DOCUMENTS AND SITE

A. Bidders shall carefully examine the Contract Documents and the construction site to obtain first-hand knowledge of existing conditions and requirements. No plea of ignorance of conditions that exist, or any other relevant matter concerning work to be performed in the execution of work will be accepted as justification for failure to fulfill every detail of all requirements as described herein.

3.02 QUESTIONS, INTERPRETATIONS AND ADDENDA

- A. Any bidder finding discrepancies between Drawings, Specifications and/or Bid Documents, or be in doubt as to the exact meaning of any provision or detail shall notify the Designer at once, and before the deadline for Questions and Clarifications. The Designer may then, at their option, issue Addenda clarifying same. The Designer is not responsible for oral instructions, or Bidder's/Contractor's misinterpretations of Drawings, Specifications and/or Bid Documents.
- B. The Designer reserves the right to issue Addenda at any time up to thirty-six (36) hours prior to the scheduled bid opening. All such addenda shall become, upon issuance, an inseparable part of the Specification/Contract Documents. Each bidder shall incorporate within their bid all costs for items listed in any/all Addenda, and shall acknowledge receipt and identifying number of each Addendum on the Bid Form and on the outside of the sealed bid container.
- C. Addenda will be forwarded to each bidder who has received a copy of the Bidding Documents and has submitted "Intent to Bid Form".

3.03 BID SECURITY, BONDS AND INSURANCE

- A. Bid Security, Performance and Payment Bonds are required on this project.
 - 1. Bid security equal to five percent (5%) of the bid amount must accompany each bid in accordance with the Instruction to Bidders.
 - a. Bid security shall be either a Bid Bond issued by a company licensed in the State of Michigan to furnish bid security or Certified Check made payable to the Owner.
- B. The selected Contractor will be required to provide a performance bond and a payment bond in an amount equal to one hundred percent (100%) of the bid amount including any accepted alternates at the Owner's discretion.
 - 1. The surety of the performance bond shall remain in effect until all acceptances and final contract close-out requirements herein have been executed by the Owner.

- C. Contractor shall provide, prior to beginning any work at the sites, certificate of insurance for delivery to Owner indicating all required insurance coverage is in force.
 - 1. Workers' Compensation and Employer's Liability Insurance
 - a. Coverage A Statutory
 - b. Coverage B \$1,000,000 Per Accident
 - 2. Broad Form Comprehensive General Liability Insurance (including Premises, Elevators, Contractor's Protective Liability, Contractual, Products & Completed Operations – including Broad Form Extensions).
 - a. Each Occurrence \$1,000,000
 - b. General Aggregate \$2,000,000
 - c. Products & Completed Operation Aggregate \$2,000,000
 - d. Personal Injury & Advertising Injury \$1,000,000
 - e. Fire Legal \$100,000
 - 3. Sub-contractors Operations, Products Completed Operations and Contractual Liabilities, plus such excess coverage as may be appropriate for the limits listed.
 - 4. Comprehensive Automobile Liability Insurance (owned, hired, and non-owned automobiles).
 - a. Bodily \$1,000,000 each Person and \$1,000,000 each Occurrence
 - b. Property Damage \$1,000,000
 - 5. Furnish Owner with Contingent Liability Insurance Policy with coverage and liability limits the same as for Public Liability Insurance specified herein. Designate on policy as assured, only the Owner.
 - 6. Furnish Owner with Contingent Property Damage Insurance Policy with coverage and liability limits the same as for Property Damage specified herein. Designate on policy as assured, only the Owner.
 - 7. Policies shall include notification clause requiring ninety (90) days written notice to Owner in the event of policy cancellation, expiration, non-renewal, coverage reduction or other material change.

- 8. Contractor shall not commence work under the Contract until after all insurance required herein has been obtained and certificates for such are approved by Owner.
- D. All such bonds and/or insurance shall be issued by surety licensed by the State of Michigan and acceptable to the Owner.
 - 1. Insurance certificate(s) shall be signed by insurance agent licensed in the state of Michigan or a representative of the insurance company.
- E. Contractor agrees to indemnify and hold harmless the Owner and Designer, including their agents and employees, from and against all claims, damages, losses and expenses, including, but not limited to, attorney fees arising out of, or resulting from the performance of the work.

3.04 MODIFICATION AND WITHDRAWL

- A. Bids may be withdrawn and/or changed at any time prior to the bid opening. Bids may not be withdrawn or changed after the bid opening, and shall be deemed a firm offer continuing for ninety (90) calendar days. Bids received after the time and date for the public opening will be returned unopened at the Owner's discretion.
- B. Withdrawal of any Bid after the opening time without specific approval by Owner may result in forfeiture of required bid security by Bidder.

3.05 CODES, ORDINANCES, REGULATIONS AND RELATED

- A. All labor and materials shall be furnished and installed in strict accordance with the latest applicable codes, ordinances and regulations of any governing body having jurisdiction over this project.
- B. In the event the quality of labor and materials required by the Drawings and Specifications herein exceeds requirements of current applicable codes, ordinances and regulations, the Drawings and Specifications shall take precedence.
- C. In the event the quality of labor and materials required by current applicable codes, ordinances and regulations having jurisdiction over this project exceeds that of the Drawings and Specifications herein, the applicable codes, ordinances and regulations shall take precedence.
- D. The Contractor shall give all notices and comply with all codes, laws, ordinances, rules and regulations of any authority having jurisdiction, which bears on the performance of its work. This compliance includes, but is not limited to, the Michigan School Safety Initiative (PA129, PA130, PA131 and PA138) if applicable to work being performed.

E. The Contractor shall pay for all licenses, permits, taxes, and fees required for this project; and shall comply with all federal, state, local and Owner's codes, laws, ordinances, regulations and other requirements applicable to the work specified at no additional cost to the Owner. Contractor shall submit copies of all approved certificates and approvals to the Owner upon receipt.

3.06 SUB-CONTRACTOR AND MATERIAL SUPPLIER

- A. The successful Bidder shall submit to the Owner and Designer a complete list of all sub-contractors and all material suppliers proposed to engage on the work. Sub-contracts shall not be awarded until after they have been approved by the Designer and Owner.
- B. Finalist bidders may be required to submit additional details related to subcontractors and suppliers within forty-eight (48) hours after the bid opening.
- C. Names of any principal sub-contractors must be listed on the Bid Form.
- D. All contracts made by the successful Bidder with Subcontractors shall be covered by the terms and conditions herein. The successful Bidder shall see to it that Subcontractors are fully informed in regard to these terms and conditions, and shall bind all subcontractors to the same terms and conditions. Failure to do so will absolve the Owner from any liability for additional cost due to subcontractor claims for additional cost, time or any claim(s) for additional cost by subcontractor(s).

3.07 BID RESPONSE FORMAT

- A. Bidder shall provide complete Bid copies in two formats as described herein.
 - 1. One (1) Hard copy format responses shall be in a bound tabulated format. Each response shall have tab indicators for each section.
 - 2. One (1) Electronic copy format responses shall be submitted on a USB Drive, readable by a standard Microsoft Windows 11 workstation. Electronic media shall contain separate folders to organize response documentation as described herein. Files submitted on USB Drive shall be *Adobe Acrobat* "PDF" format (<u>SCHEDULE OF VALUES</u> is additionally required to be on the disk in the appropriate folder as a spreadsheet and as described herein).
- B. All Bid Response formats shall be clearly externally marked to include, but not be limited to:
 - 1. Bidder identification.
 - 2. Project Owner identification.

- 3. Project name.
- 4. Bid submission date.
- C. Bid Responses shall include an index containing copies/PDF of a complete index of documents comprising Bid Response. Responses shall include, but not be limited to the following tabbed/folder sections:
 - 1. Section 1 Forms, which shall contain copies/PDF files of all required and completed bid forms.
 - a. BID FORM
 - b. Michigan Familial Relationship Disclosure Statement
 - c. Iranian Economic Sanctions Form
 - d. **REFERENCES**
 - e. CONTRACT EXCEPTIONS
 - f. SCHEDULE(s) OF VALUES
 - g. BID BOND
 - 2. Section 2 Overview, which shall contain copies/PDF files of cover letter and/or executive overview.
 - 3. Section 3 Submittals, which shall contain copies/PDF files of all required and voluntary submittals.
 - 4. Section 4 Appendices, which shall contain copies/PDF files of other reference materials Bidder wishes to, or is required to submit.

3.08 AWARD OF CONTRACT

- A. The material proposed to be used for the completion of work, and the competency, solvency and responsibility of bidders will receive due consideration before award of contract. In the reception of bids for this work, the Owner incurs no obligation to accept the lowest, or any bid submitted. The right to accept or reject any and all bids or portion thereof is reserved by the Owner. The Owner reserves the right to require testimonial, accounting or legal documents pertaining to the solvency of a Contractor, or any other decision factor the Owner deems appropriate, prior to award of contract.
- B. Owner reserves the right to select individual components from schedule of values independent of installation as may be determined in Owners best interest. Selected bidder may be required to install selected components provided by others.

C. Issuance of a Purchase Order by Owner in response to a valid bid shall be a Notice to Proceed, and shall become part of, but not limited to, all terms, conditions and requirements herein. Notice to Proceed shall have the full effect of contract award, and shall make all terms, conditions, requirements and responsibilities of Bidder binding upon issuance. Notice to Proceed, once issued, shall become an inseparable part of the contract documents herein, and constitute both Bidder and Owner's acceptance of contract.

3.09 TIME, SCHEDULES, PROJECT MANAGEMENT, MEETINGS AND PLANS

- A. Time is of the essence on this project. Award of contracts for this project will be contingent on the bidder's agreement to complete the work on or before the contract completion date stated herein.
- B. All Contractors will commence work in such a manner and at such a time as to expeditiously interface with the work of other Contractors, and will pursue the project diligently to completion. All Contractors will work in a cooperative manner with Owner and other Contractors.
- C. Contractor shall appoint an overall Project Manager acceptable to Owner, with skills and experience deemed appropriate by the Owner for the scope and size of the project. Project Manager shall be responsible for the scheduling of all Contractor resources and attending all project meetings. Upon notification of Bidder being considered a finalist, the Bidder shall submit professional resume of proposed Project Manager within forty-eight (48) hours.
 - 1. Project meetings shall be conducted at Owner's selected and identified location weekly and at Owner's and/or Designer's discretion.
 - 2. Within five (5) days of Notice to Proceed (issuance of a Purchase Order by the Owner), Contractor's Project Manager shall provide to the Owner a critical flow path in the form of a "Gantt Chart" (or equivalent) indicating the proposed sequence of events and approximate beginning and completion dates in accordance with, compliance to, and coordinated with requirements herein.
 - 3. Changes of the Project Manager during the project shall not be acceptable without prior written approval from the Owner.
 - 4. It is the responsibility of the Contractor's Project Manager to schedule work, work out issues, ensure that all required products and services are delivered according to schedule and attend to any other matters required by the Owner in the interest of professional and timely completion of the project.

- 5. The appointed Project Manager, or a designee acceptable to the Owner, shall be in attendance of all project meetings throughout the term of the project. Failure to do so may be considered a material breach of contract.
- 6. After a ten (10) business day notice, the Owner reserves the right to request a new Project Manager, when it appears that, in the Owner's sole discretion, the Project Manager is not fulfilling the full responsibilities of the position. Failure by Contractor to provide adequate Project Manager meeting requirements of the Owner, may result in Contract termination.

3.10 CHANGES IN THE WORK

- A. No changes in work with the effect of either increasing or decreasing in the project value shall be made without specific and prior authorization by the Owner and Designer.
- B. Owner, without invalidating the contract and without notice to any surety, may at any time order extra work or make changes by altering, adding to or deducting from the work, the Contract Sum being adjusted accordingly. All such work shall be authorized by a written Change Order approved by Owner and Contract Designer. Upon receipt of such an order Contractor shall promptly proceed with the work involved. All such work shall be executed under the conditions of the original Contract. Owner authorized change order(s) may be issued at any time prior to Contract close out.
- C. When so directed, Contractor shall promptly submit an itemized estimate and a unit price for performing or deleting such extra or changed work as my be contemplated. Any extensions or reductions of the contract time associated with extra or changed work shall be identified at the time Contractor submits such documentation.
- D. At the Owner's discretion, adjustments in the Contract Sum shall be determined by one or more of the following methods:
 - 1. By mutual acceptance of a lump sum cost, including overhead and profit, itemized and supported by sufficient substantiating data to permit evaluation.
 - 2. By unit prices stated in the Contract Documents including, but not limited to, Schedule of Values.
 - 3. By unit prices mutually agreed upon.

3.11 PAYMENT REQUESTS AND PAYMENTS

A. Contractor's invoices shall be submitted monthly in correlation with the Project Schedule indicating percentage of work completed.

- B. All contract and change order invoices shall be sent directly to Contract Designer.
- C. A 10% retainage shall be held back on all payment requests, including, but not limited to hardware, software, change orders and services, until final completion and close out of the project or project phase as determined by Owner and Designer.
- D. Contractors are required to submit all invoices on approved AIA Payment Request Forms or other billing format pre-approved by Contract Designer. Each AIA Payment Request Form shall be accompanied by a properly completed, executed and notarized Waiver of Lien which shall be in a format and contain verbiage approved by Owner.
- E. The Contract Designer and Owner shall process payment requests on a monthly schedule and in accordance with their respective established processes and procedures. Payments will be made by the Owner based only on AIA Request Forms having been previously certified, audited and approved by Contract Designer and accompanied by acceptable Waiver of Lien.

END OF SECTION

SECTION 00 65 00 CONTRACT CLOSE OUT

PART 1 - GENERAL

1.01 WORK INCLUDED

- A. Provide an orderly and efficient transfer of the completed work to Owner.
- B. Details affecting work of this Section include, but is not limited to all other Sections herein and all related Contract Documents.
- C. Activities relative to Contract close-out are described in, but not limited to, this and other Sections of this document.

1.02 SUBSTANTIAL COMPLETION

- A. "Substantial Completion" shall be defined as:
 - 1. All responsibilities of Contractor for all provisions and requirements of all divisions and sections of complete Contract herein, and as amended, are properly and fully completed or properly, accurately and acceptably provisioned for.
 - 2. All systems, equipment, facilities, services, programming and/or components required by all divisions and sections of complete Contract are fully operational, acceptable and useful to the Owner for their intended purposes.
- B. Prior to requesting inspection by Designer to certify Substantial Completion, Contractor shall use adequate means to assure the Work is completed in accordance with the specified requirements and is ready for such inspection.

PART 2 - MATERIALS

- 2.01 NOT USED FOR THIS SECTION
- PART 3 EXECUTION

3.01 PROCEDURES

- A. Contractor shall submit a written request to Designer indicating they have achieved Substantial Completion of Work.
- B. Within a reasonable time after receipt of the request, Designer will inspect Work to determine status of completion.
- C. Should Designer determine the Work is not substantially complete:

- 1. Designer promptly will so notify Contractor, in writing giving reasons therefore and providing sufficient details to allow Contractor to make corrective actions.
- 2. Contractor shall then expeditiously remedy the deficiencies and notify Designer in writing when ready for re-inspection.
- 3. Designer will re-inspect the Work.
- 4. Excessive re-inspections of Work may result in fees being assessed Contractor.
- D. Should Designer concur the Work is substantially complete:
 - 1. Designer will prepare a letter of Substantial Completion.
 - 2. Designer will submit the letter to Owner and Contractor.
 - 3. Contract shall be deemed "Closed Out" for retainage purposes.
 - 4. Final Acceptance of the system shall be deemed complete.

END OF SECTION

SECTION 27 10 00 LOW VOLTAGE CABLING

PART 1 - GENERAL

1.01 DESCRIPTION OF PROJECT

- A. Work described in this specification section pertains to structured cabling to support various types and styles of communications systems. Owner expects structured cable system shall be used to provide connectivity for items including, but not limited to, Phones, Computers, Printers, Cameras and video displays.
- B. Structured cable system shall be compliant with EIA/TIA 568B.
- C. The Contractor shall configure, supply, install, connect, test, document and train Owner representatives and warrant a fully operational and compliant communications transport system, complete and with full functionality as specified herein including, but not limited to:
 - 1. Cables
 - 2. Jacks
 - 3. Cable support hardware
 - 4. Communication distribution racks
 - 5. Cross connect blocks and devices
- D. Contractor shall coordinate their installation with other contractors, Architect, Construction Manager, Architect/Engineer and the Owner as is appropriate.

1.02 DRAWINGS

- A. Drawings show the location and general arrangement of equipment, systems and related items. They shall be followed as closely as elements of construction permit.
- B. Examine drawings of other trades and verify conditions of work sites. Arrange work accordingly.
- C. Deviations from drawings, with the exception of minor changes in routing and other such incidental changes not affecting functionality or serviceability of systems, shall not be made without written approval of Architect/Engineer.

1.03 WARRANTY

- A. Complete installation shall be free from defect and/or failure for a period of fifteen (15) years. Any replacement, upgrade or fix, including labor for any non-conforming or non-operational part of the system shall be fixed and/or replaced at no cost to the Owner.
- B. Manufacturer's warranty shall be provided for all components of the system.
 - 1. Any paperwork and/or submittals required by individual manufacturers for compliance with the standard and/or applicable extended warranty programs shall be provided and submitted for approval by the Contractor.
 - 2. Contractor shall submit all paperwork, apply for warranty or extended warranty certification, and provide a Certificate of Warranty or Extended Warranty as may be applicable from the manufacturer prior to project closeout.
- C. On site services provided under the warranty shall be performed by personnel or representatives of Contractor as herein defined and located within physical proximity to provide response levels deemed acceptable to Owner.
 - 1. Contractor shall provide response times for all malfunctioning equipment of two (2) business days or less.
 - 2. Response time shall be measured from the time Contractor is notified by Owner to the time work is begun to resolve the matter.

1.04 SUBMITTALS

- A. Submittals shall consist of technical cut sheets and information pamphlets on all components of the system to be installed. All cut sheets and submittals shall be distinctly marked to highlight the actual part number of the item being submitted for approval.
- B. Equipment or material installed for this project that does not have an approved submittal associated with it, shall be removed and replaced with acceptable equipment or material as defined by the Architect/Engineer. All replacement costs including, but not limited to material and labor, shall be the sole responsibility of the Contractor.
 - 1. The Owner and/or Architect/Engineer may notify Contractor of any offending situations under this provision allowing Contractor up to forty-eight (48) hours to correct the situation prior to taking other corrective action.
 - 2. The Owner reserves the right to replace unapproved materials and deduct the costs of doing so as defined herein from any amounts that may be due, or become due Contractor.

- C. Shop drawings and diagrams shall be submitted by Bidder for approval by Architect/Engineer with Bids.
 - 1. Shop drawings and diagrams shall show all data relating to structural, electrical, wiring, cross connect, interconnect, equipment arrangement/layout, and any other information deemed significant by the Architect/Engineer.
 - 2. No work constituting final installation shall be commenced until after approval of shop drawings by Architect/Engineer.

1.05 REFERENCE STANDARDS

- A. All work, products, and materials shall conform with the following standards as applicable for the intended use:
 - 1. ANSI/NFPA
 - 2. EIA/TIA Commercial and Administration Standards
 - 3. NECA
 - 4. BICSI
 - 5. UL
 - 6. MOSHA Safety Standards

1.06 CONTRACTOR

- A. The Contractor shall accept complete responsibility for the installation, certification and support of the system. Contractor shall provide proof of manufacturer support by photocopy of certification and letter of support from major component manufacturers for this specific project. Contractor shall be an authorized vendor of all major components.
- B. All work shall be performed and supervised by Project Managers, Engineers and/or Technicians who are qualified to install system and perform related tests as recommended by the manufacturer and in accordance with the manufacturer's best practices and methods.
- C. Project Managers, Engineers and Technicians employed on this project shall be properly and fully trained and qualified by the manufacturer on the installation and testing of the equipment and systems to be installed. Certification of such training shall promptly be provided if requested by Architect/Engineer.

D. The Contractor shall have a proven track record in structured cable configuration and installation. This must be shown by the inclusion of references of at least three (3) projects involving the installation of similar systems completed by the Contractor in the prior two (2) years on unaltered forms with the sealed Bid as provided herein.

PART 2 - PRODUCTS

2.01 MANUFACTURERS

- A. Manufacturer(s) of major components of the structured cable system shall be a known and leading entities in the communications field, and shall have been designing, manufacturing and installing similar systems for a period of no less than four (4) years.
- B. Acceptable Manufacturers (In alphabetical order):
 - 1. AT&T / Systimax
 - 2. Belden
 - 3. Berk-Tek
 - 4. Corning/Siecor
 - 5. General Cable
 - 6. Hubbel
 - 7. Nordx-CDT
 - 8. Panduit
 - 9. Superior Essex
- C. System shall be built upon an open and standard platform, supporting industry standards. Systems that are deemed Proprietary in nature shall not be considered.

2.02 COPPER CABLE

- A. Station Cable shall meet or exceed:
 - 1. Four (4) pair Category 6 Unshielded Twisted Pair (UTP) cable.
 - 2. Rated and certified for installation in plenum air return spaces as may be required.
 - 3. Twenty-three (23) AWG

- 4. Compliant as per EIA/TIA-36 specifications
- 5. Certified under UL's LAN Cable Certification Program
- B. All cables shall be terminated for T568B compliant connection.
- C. Coordinate cable color(s) with Owner requirements prior to installation.

2.03 CROSS CONNECT EQUIPMENT

- A. Cross Connect Equipment shall meet or exceed:
 - 1. Patch Panel for UTP Category 6 Cable Termination.
 - a. Rack mounted category 6 compliant printed circuit board technology, patch panel with T568B compliant terminations on front of panel and 110 type terminations on rear of panel.
 - b. Rack mounted patch panels shall be no larger than Forty-eight (48) ports each.
 - 2. Furnish and install smear resistant, mechanically imprinted polyester or similar material labels to identify each port of all patch panels (fiber optic and copper) in compliance with EIA/TIA 606 standards or Owner required scheme. Labels shall be permanently affixed to patch panels.

2.04 WIRING DEVICES

- A. All station cable shall terminate on modular jacks that meet or exceed:
 - 1. Category 6 compliant
 - 2. 8 position T568B compliant modular female jack.
 - 3. Snap-in, high impact housing
 - 4. Field verify and coordinate insert color to match Owner requirements.
 - 5. Field verify and coordinate plates and/or outlet frame colors and materials to coordinate with electrical devices and Owner requirements.
 - 6. Where station cable is to terminate above finished ceiling or behind a finished wall for cameras, speakers, or other special station devices, modular jack may be surface mounted in appropriate high strength, impact resistant plastic enclosure.
 - 7. Furnish and install matching coordinating blank cover plates for all unused communications outlets indicated on drawings.

- 8. Mount flush plates so all four edges are in continuous contact with finished surfaces.
- 9. Furnish and install smear resistant, mechanically imprinted polyester or similar material labels to identify each port of all patch panels (fiber optic and copper) in compliance with EIA/TIA 606 standards or Owner required scheme. Labels shall be permanently affixed to patch panels.

2.05 OWNER STANDARDS

- A. Contractor shall provide connectors in a color to match the Owner's existing standards.
- B. Contractor shall provide cover plates and any associated keystone inserts as may be required matching Owner's existing standards.
 - 1. Stainless Steel cover plates in the rare locations where outlets will be in visible boxes.
 - 2. Grey keystone inserts.
- C. Contractor shall provide connector identification and labels on all terminations matching Owner's existing standard. Field verify all label conditions per site prior to final installation.

2.06 PROJECT CABLE CONFIGURATIONS

- A. Contractor shall provide data outlets in locations identified on provided drawings.
- B. Wall Data Outlet (only where necessary)
 - 1. Contractor shall provide data outlets including, but not limited to:
 - a. UTP station cable(s) terminated on compliant patch panel in nearest IDF and wire devices in a single box location.
 - b. Wire device(s) shall be installed in standard keystone insert with six(6) positions. All unused positions shall be blanked.
 - c. Faceplate compliant with Owner standards shall be provided.
 - 2. Outlet shall be provided at each location indicated on drawings, noting the number of station cables to be terminated.
- C. Above Ceiling Outlet / Behind finished surface Outlet
 - 1. Contractor shall provide above ceiling outlets including, but not limited to:

- a. UTP station cable(s) terminated on compliant patch panel in nearest IDF and wire device with a single surface mounted biscuit jack.
- b. Device location shall be as indicated on drawings in respect to each new camera location identified and above finished ceiling/surface, but accessible for station connection. Cable shall provide for a field surface loop of ten (10') feet at the termination end and be located within fifteen (15') feet of the indicated camera location.
- c. All cable shall be terminated on a female Category 6 connector installed in an appropriate surface mount box.
- d. Surface mount device box shall be bright in color and/or contain a permanently attached brightly colored reflective identification label to facilitate visual location of connection point behind finished surfaces.
- 2. Outlet shall be provided at each location indicated on drawings, noting the number of station cables to be terminated.

2.07 PREPARATION

- A. Contractor shall conduct detailed walk-through examination with Architect/Engineer verifying equipment and material locations as well as mounting and placement requirements prior to commencement of other installation activities.
- B. Contractor shall ensure all submittals and shop drawings have been provided to, and approval has been obtained from Architect/Engineer prior to commencement of any final installation activities.

2.08 DEMOLITION

- A. Contractor shall remove abandoned coaxial and telco cabling in affected areas to source.
- B. Any existing cable removed, and not scheduled for new installation equipment shall have compliant blanking inserts and plates installed for a professional installation.
- C. Contractor shall provide code compliant fire stop materials in all wall penetrations vacated and not being used for newly installed cable.

2.09 INSTALLATION

A. Contractor shall be familiar with the environment where work shall be done as specified herein.

- B. Work Areas shall be cleaned at the end of each day. All debris shall be cleared, removed and disposed of in an approved container for the site. All equipment and tools shall be removed from common areas and stored in approved, secure storage locations. Any work that may impede the general use of the space and cannot be removed shall be flagged and cordoned off by the Contractor prior to their departure.
- C. All equipment and materials shall be installed in a neat and workmanlike manner. Best practices installation principles shall be used throughout the project.
- D. The Contractor shall furnish, set in place, and install all equipment necessary for a fully compliant and operational system as specified herein. The installation process includes, but is not limited to the following:
 - 1. Cables installed in a professional manner to prevent tangling and congestion and to facilitate installation or removal of cables in the future.
 - 2. Cables installed without kinks (any bend with a radius less than manufacturer defined minimum).
 - 3. All cable free of abrading or penetrating of cable jacketing.
 - 4. In suspended ceiling where cable trays or conduit are not available, Contractor shall support wiring with "D – rings", beam clamps or other approved cable support devices at appropriate distances (6 ft. minimum).
 - 5. All information outlets shall be labeled according to the Owner's cable identification scheme. Labels shall be completed using pre-printed labels. Handwritten labels are <u>not</u> acceptable.
 - 6. The Contractor shall label all cables, jacks, patch panel positions, faceplates and cross connects.
 - 7. In-line cable splicing shall <u>not</u> be permitted.
 - 8. Length of each individual run of horizontal cable from the MDF/IDF to the information outlet shall <u>not</u> exceed 90 meters (295 ft.).
 - IDF(s) and MDF locations have been identified in the drawings. Contractor shall calculate distances to ensure the adherence to the EIA/TIA 568 distance limitations. Contractor shall notify Architect/Engineer of cable length exceptions prior to installation in writing and request direction.
 - 10. All copper data cabling shall terminate on Category 6 compliant connectors. Approximately 10 ft. of Category 6 and/or fiber cabling shall

be coiled and stored at each cable distribution center in order to accommodate future change.

- 11. Wiring not installed in conduit shall not be routed within 18 inches of light fixture ballasts or within 36 inches of motors or transformers.
- 12. Coordinate cable colors with Owner requirements prior to installation.
- 13. Contractor shall include any sleeves where wall penetrations are needed. Sleeves shall me a minimum of 2" diameter and sized for cable being installed with a maximum fill rate of 25%. All installed sleeves shall be fully fire stopped with compliant fire stop material following cable installation.
- 14. Provide backboards, properly treated for fire retardation on single wall of MDF as required by site conditions.
- 15. Assemble, install, configure and test all equipment and components, maintaining accurate inventory records and status documents and discarding packaging.
- 16. Work shall be performed to meet local codes and industry standards, including, but not limited to:
 - a. Grounding and Bonding.
- E. Sites of Work:
 - Administration Center / MacDonald Elementary School 5201 County Line Road Casco Township, Michigan 48064
 - Anchor Bay High School 6319 County Line Road Fair Haven, Michigan 48023
 - Aquatic Center
 52401 Ashley
 New Baltimore, Michigan 48047
 - Ashley Elementary
 52347 Ashley
 New Baltimore, Michigan 48047
 - Early Childhood Center
 52680 Washington Street
 New Baltimore, Michigan 48047

- Great Oaks Elementary 32900 24 Mile Road Chesterfield Township, Michigan 48047
- Lighthouse Elementary 51880 Washington Street New Baltimore, Michigan 48047
- Lottie Elementary 33700 Hooker New Baltimore, Michigan 48047
- 9. Maconce Elementary 6033 Church Road Ira, Michigan 48023
- Maintenace / Transportation / Operations 51890 Washington New Baltimore, Michigan 48047
- Middle School North
 52805 Ashley Street
 New Baltimore, Michigan 48047
- Middle School South
 18650 Sugarbush
 New Baltimore, Michigan 48047
- 13. Naldrett Elementary47800 SugarbushNew Baltimore, Michigan 48047
- F. It shall be the responsibility of the Contractor to repair or replace any damage done to the structure of finishes in the building by the Contractor. If in the course of work, Contractor damages, marks or misplaces any surfaces or access plates/panels the Contractor shall repair and/or replace the surface, plate or panel to the original condition.
 - 1. Final determination as to the damage condition and/or repair/replacement fitness of any surface, plate or panel shall be the sole responsibility of the Designer.
 - 2. The building and work area shall be returned to its original condition prior to final sign off of the project.

2.10 DOCUMENTATION

- A. Contractor shall be responsible for providing thorough, timely documentation. Documentation shall include, but not be limited to both printed and electronic copies of:
 - 1. As-built drawings of each building.
 - 2. Copper station cable test results.

2.11 TESTING

- A. End to end testing of UTP copper Category 6 cables shall be conducted at 350 Mhz to meet or exceed reference standards. 100% of all pairs shall be tested. Documentation of test results shall be provided including, but not limited to the following parameters:
 - 1. Attenuation.
 - 2. Near End Cross Talk (NEXT).
 - 3. Signal to noise ratio.
 - 4. continuity
 - 5. Pair integrity
 - 6. EMI interference.
 - 7. Any cable that does not meet Category 6 EIA/TIA 568 specifications shall be repaired or replaced at the Contractor's expense.
 - 8. Cable length.

2.12 TRAINING

A. Not Used.

2.13 SCHEDULE, MEETINGS AND PLANS

- A. Sequence of operations shall be established by the Contractor within the guidelines established by the Owner, documented herein, required by Designer, Architect and/or Construction Manager and as required to meet schedules.
- B. Planned sequence of operations shall be established by the Contractor within the guidelines established by the Owner, as required herein and as required to meet schedules.
- C. All work shall be coordinated with Owner's construction manager on site.

D. Project progress meetings shall be held, but not limited to, weekly at a site and time identified as convenient for Owner and as required herein. Meetings will be attended as required herein.

END OF SECTION

SECTION 27 22 19 SERVERS, SAN & DATA CENTER EQUIPMENT

PART 1 - GENERAL

1.01 DESCRIPTION OF PROJECT

- A. Work described in this specification section pertains to new data center based Servers and Storage equipment and replacements to existing core computer equipment intended to be used for instructional and administrative applications. Server hardware is intended to be used for virtual server deployment for centralized resources.
 - 1. Systems shall be comprised of interoperable components including, but not limited to Central Processing Units (CPUs), Operating Systems, displays, memory, keyboards, connecting cables, optical and magnetic disk drives/storage systems and patch and connector cords integrated into common working systems.
 - 2. Equipment is intended to replace existing VMWare server/SAN infrastructure and provide virtual functionality replacing existing virtualized Microsoft and Linux based devices and systems.
- B. Contractors shall propose Systems and/or components to be deployed using standard procedures and technology components and as specified herein. The system components are intended to be installed and connected to the owner's physical infrastructure by others and as specified herein.
- C. Contractor shall coordinate their delivery with the Designer and the Owner as is appropriate.
 - Contractor shall deliver components as specified to individual building staging location/room inside as identified and coordinated by owner. Delivery to the individual building locations for Owner unloading will not be accepted.
 - a. Loading dock facilities, pallet lift equipment, or related material handling equipment/facilities may not be available at site of work.
 - 2. Delivery shall be coordinated with Owner, Designer and others based on specific release schedule of materials on a building basis and as directed, required and published by Designer and Owner.
 - a. Complete shipment of all materials at one time may not be accepted.

b. Delivery of equipment prior to the required, published and formally agreed upon release date will not be accepted.

1.02 WARRANTY

- A. Complete installation shall be free from defect and/or failure for a period of Three (3) years. Any replacement, upgrade or fix, including labor for any non-conforming or non-operational part of the system shall be fixed and/or replaced at no cost to the Owner.
- B. Manufacturer's warranty shall be provided for all components of the system.
 - 1. System integrator or local vendor warranty, without underlying manufacturer's warranty/extended warranty will not be considered an acceptable base bid.
 - 2. Any documents and/or submittals required by individual manufacturers for compliance with the standard and/or applicable extended warranty programs shall be provided and submitted for approval by the Contractor.
 - 3. Contractor shall submit all documents, apply for warranty or extended warranty certification, and provide a Certificate of Warranty or Extended Warranty as may be applicable from the manufacturer prior to project closeout.
- C. On site services provided under the warranty shall be performed by personnel or representatives of Contractor as herein defined and located within physical proximity to provide response levels deemed acceptable to Owner and without additional charge for any offending components.
- D. Contractor shall provide the following response times for all malfunctioning equipment:
 - 1. Twenty-four (24) hours or less for matters that render twenty percent (20%) or more of the system unable to maintain normal functionality.
 - 2. Two (2) business days for matters not meeting the above criteria.
 - 3. Response time shall be measured from the time Contractor is notified by Owner to the time work is begun to resolve the matter.
- E. System Warranty shall commence on date of acceptance by Owner. Delivery to work site of materials, physical removal from packaging, issuance of Contractor documents including, but not limited to invoices and/or packing slips, or any event or documentation, not specifically provided for herein, shall have <u>no</u> effect on Warranty or System Acceptance by Owner and/or Designer.

F. Bidder shall provide current annual maintenance contract pricing for recommended maintenance programs for all equipment following the specified and included period as an alternate. This information will be considered by Owner and Designer as part of the bid evaluation process.

G. MANDATORY ALTERNATE

1. Bidder shall provide alternate to include 5-year warranty for which all terms and conditions shall remain the same, but the term is 5 years rather than the base bid term of 3 years.

1.01 SUBMITTALS

- A. Submittals shall consist of, but not be limited to, technical cut sheets and detailed information pamphlets on all components of the system to be installed. All cut sheets and submittals shall be distinctly marked to highlight the actual part number of the item being submitted for approval with Bid Proposals.
- B. Contractor shall provide current published US List Price schedule(s) for complete line of materials of manufacturer(s) proposed for this contract including all items in product families of equipment proposed.
- C. Shop drawings, data sheets and diagrams shall be submitted by Bidder for approval by Designer with Bid Proposals.
 - 1. Shop drawings, data sheets and diagrams shall show all data relating to structural, electrical, wiring, cross connect, interconnect, equipment arrangement/layout, and any other information deemed significant by the Designer.
 - 2. No work constituting final configuration, shipment or installation shall be commenced until after approval of shop drawings, data sheets and diagrams by Owner and Designer.
- D. Contractor shall provide proof of manufacturer support by photocopy of certification and letter of support from major component manufacturers for this specific project with Bid Proposals.
- E. Equipment or material installed for this project that do not have an approved submittal associated with it, will be removed and replaced with acceptable equipment or material as defined by the Contract Designer. All replacement costs including, but not limited to material and labor, shall be the sole responsibility of the Contractor.
 - 1. The Owner and/or Designer may notify Contractor of any offending situations under this provision allowing Contractor up to forty-eight (48) hours to correct the situation prior to taking other corrective action.

- 2. The Owner reserves the right to replace unapproved materials and deduct the costs of doing so as defined herein from any amounts that may be due, or become due Contractor.
- F. The Contractor shall submit within ten (10) calendar days after the Notice to Proceed, a schedule that reflects the sequence of activities of the contractor's approach to the execution of and completion of the work. The schedule shall be broken into work areas to provide for a clear identification of the planned progress of the work. Included in the schedule will be a list of tasks with list of deliverables and the percentage of work completed. This schedule shall coincide with progress payments applications dates and projected amounts. All durations shown will be in working days. Applications that generate <u>Microsoft Project</u> compatible files shall be management tools of choice. The timeframe described in the Contractor's Schedule shall represent the Contractor's plan for organizing, directing, managing, controlling, staffing and executing the work required by the Contract Documents. The district will rely on such schedules to coordinate and otherwise plan the work of the District, other separate contractors, or the District's routine daily work.

1.02 REFERENCE SPECIFICATIONS

- A. All work, products, and materials shall conform with the following standards as applicable for the intended use:
 - 1. EIA/TIA Commercial and Administration Standards
 - 2. NEC
 - 3. IEEE 802
 - 4. IETF RFCs
 - 5. FCC All Applicable Rules and Regulations
 - 6. UL
 - 7. MIOSHA Safety Standards

1.03 CONTRACTOR

- A. Owner, should it feel to be in its best interest, reserves the right to retain services of others for installation and configuration of system components.
- B. Contractor shall be an authorized vendor of all major components.
 - 1. Any work shall be performed and supervised by Project Managers, Engineers and/or Technicians who are qualified to configure or install specified equipment and perform related tests as recommended by the

manufacturer and in accordance with the manufacturer's best practices and methods and as required herein.

- 2. Project Managers, Engineers and Technicians employed on this project shall be properly and fully trained and qualified by the manufacturer on the installation and testing of the equipment and systems to be provided.
- 3. The Contractor shall have a proven track record in comparable system supply and installation. This must be shown by the inclusion of references of at least three (3) projects involving the supply and/or installation of similar systems completed by the Contractor in the prior two (2) years with the sealed Bid Proposal as provided herein.

PART 2 - PRODUCTS

- 2.01 Acceptable Manufacturers
 - A. Lists of acceptable manufacturers have been provided to establish a standard of quality for individual components associated with the specified system. Indicated components include particular models and makes currently preferred by Owner.
 - B. Any system bid shall be based on either acceptable manufacturer's components or components deemed equal in quality and function for the intended applications.
 - C. Judgment and determination associated with equivalency of components, compatibility with identified acceptable items and/or fitness for the intended use and application shall be solely by Owner and Designer.
 - 1. Computer memory shall be certified and sourced from computer equipment manufacturer. No third-party memory will be deemed equal.
- 2.02 Supply most current version of all products provided.
 - A. Manufacturer shall have five (5) years of experience and history manufacturing similar products to those specified.
 - B. Proposed components shall have been field tested and proven in actual use.
 - C. Prior and/or old versions of products, unless specifically approved and documented by Designer and/or Owner shall not be acceptable.
 - D. In cases where a newer version of hardware or software is available at the time of installation, Contractor shall request clarification from Owner and Designer on which version is to be used.
- 2.03 Furnish only new, first-class quality materials and equipment.

- 2.04 Furnish all materials, patch cables, connections and components required for fully connected and operational system to optimize it for the operational requirements of Owner.
- 2.05 RACK MOUNT SERVERS
 - A. Acceptable Manufacturers (In alphabetical order):
 - 1. AVIGILON
 - 2. GENETEC
 - 3. LENEL / S2
 - 4. Or approved equal
 - B. Three (3) rack mount computer servers shall be provided, each meeting or exceed the following required feature sets, specifications and/or standards:
 - 1. Rack mounting kit
 - 2. Intel® Xeon® Silver 4210R 2.4 GHz or better
 - 3. 32 GB of RAM or better
 - 4. 64-bit operating system
 - 5. 160 GB SATA II hard drive or better for OS, Applications, and Video database storage, with a minimum of 30 GB free.
 - 6. One (1) Ten Gigabit Ethernet network interface card
 - 7. Standard SVGA video card
 - 8. Dedicated video storage disks of at least 12 drives in RAID 5 or 6 configuration providing for a minimum of 20Tb usable.

PART 3 - EXECUTION

3.01 PREPARATION

- A. Contractor shall ensure all submittals and have been provided and/or updated, and current approval has been obtained from Designer and Owner prior to commencement of any final installation activities specific to each release schedule or phase. Submittals shall include, but not be limited to:
 - 1. Shop drawings, data sheets and system diagrams including specific cable connectors and types proposed to be installed.

3.02 INSTALLATION

- A. The Contractor shall furnish all equipment necessary for a fully compliant and operational system as specified herein. The delivery process includes, but is not limited to the following:
 - 1. Storage of all equipment and components until such time those items are released for delivery to a specific staging location in a specific building according to the specifications.
 - 2. Coordination for delivery of materials to Owner specified sites with Owner personnel to accommodate reasonable, efficient, safe and secure arrival at intended locations.
 - 3. Inventory receipt of all components and equipment shipped to individual Owner locations to comply with latest release schedule.
- B. Sites of Work:
 - Lighthouse Elementary District Data Center 51880 Washington Street New Baltimore, Michigan 48047
- C. It shall be the responsibility of the Contractor to repair or replace any damage done to the structure of finishes in the building by the Contractor. If in the course of work, Contractor damages, marks or otherwise defaces any surfaces, the Contractor shall repair and/or replace the surface to the original condition.
 - 1. Repairs shall include, but not be limited to patching and painting.
 - 2. Final determination as to the damage condition and/or repair/replacement fitness of any surface, plate or panel shall be the sole responsibility of the Contract Designer.
 - 3. The building and work area shall be returned to its original condition prior to final sign off of the project.

3.03 DOCUMENTATION

A. Contractor shall, throughout the completion of the project, provide Owner a file storage system that shall include all necessary equipment, including if reasonably required, file drawers, folders, dividers, etcetera, to contain all asbuilt drawings/diagrams, Owners manuals of all equipment installed, warranty and maintenance information and other information the Contractor, Designer and/or Owner deem necessary. Documentation shall also be provided in a digital format in file formats and on media as specified by Owner and/or Designer.

- B. Contractor shall be responsible for providing thorough, timely documentation on all hardware, software. Documentation shall include, but not be limited to:
 - 1. Equipment description.
 - 2. Equipment make.
 - 3. Model number.
 - 4. Software release.
 - 5. Date delivered.
 - 6. Manufacturer's warranty.
 - 7. All product (hardware and software) manuals and manufacturer supplied documentation, including, but not limited to owner manuals, system administrator manuals and configuration guides. Where number of duplicate copies for particular manual or documentation item could be reasonably considered excessive, Contractor shall request direction from Owner and Designer.
 - 8. Photocopy of original invoice listing make and model for all components and equipment from individual manufacturer(s), distribution source(s), or authorized agent(s) to establish manufacturer warranty start date for potential use after end of contract warranty provisions.

3.04 SCHEDULE, MEETINGS AND PLANS

A. Schedule

- 1. Post bid Interviews: Week of April 22, 2024
- 2. Contractor Chosen: Week of April 29, 2024
- 3. Work Commences: June 2024
- 4. Substantial Completion of Project: September 2024
- 5. Project Close-out: October 2024
- B. Planed sequence of operations shall be established by the Contractor within the guidelines established by the Owner, as required herein and as required to meet schedules.
- C. All work shall be coordinated with Owner's construction manager on site.

D. Project progress meetings shall be held, but not limited to, weekly at a site and time identified as convenient for Owner and as required herein. Meetings will be attended as required herein.

END OF SECTION

SECTION 28 20 00 VIDEO MONITORING SYSTEM

PART 1 - GENERAL

1.01 DESCRIPTION OF PROJECT

- A. Work described in this specification section pertains to a Video Monitoring System upgrade for Anchor Bay School District.
- B. Owner intends to install new cameras on an existing district wide Video Monitoring System at the sites referred herein. Owner intends cameras installed to provide for monitoring both within the building and outside the site indicated.
- C. Contractor shall propose a System to be deployed using IEEE Ethernet technology. The system components shall be installed and connected to the owner's Ethernet infrastructure and as specified herein. System shall be of a "network" architecture using Ethernet cameras and centrally located Ethernet server(s).
 - 1. Owner will provide adequate IEEE 802.3at 10/100/1000 Ethernet switch ports for the number of devices specified herein on existing switch infrastructure.
- D. Contractor shall advise, coordinate and work cooperatively with Owner representatives or owner's designee related to any configuration changes required and/or proposed for Owner's existing Ethernet infrastructure (VLAN configuration, QoS mapping, routing, Firewall security provisions etc.).
- E. Contractor shall coordinate their installation with the Designer and the Owner as is appropriate.

1.02 WARRANTY

- A. Complete installation shall be free from defect and/or failure for a period of Three (3) years. Any replacement, upgrade or fix, including labor for any non-conforming or non-operational part of the system shall be fixed and/or replaced at no cost to the Owner.
- B. Manufacturer's warranty shall be provided for all components of the system.
 - 1. System integrator or local vendor warranty, without underlying manufacturer's warranty/extended warranty will not be considered an acceptable base bid.
 - 2. Any documents and/or submittals required by individual manufacturers for compliance with the standard and/or applicable extended warranty programs shall be provided and submitted for approval by the Contractor.

- 3. Contractor shall submit all documents, apply for warranty or extended warranty certification, and provide a Certificate of Warranty or Extended Warranty as may be applicable from the manufacturer prior to project closeout.
- C. On site services provided under the warranty shall be performed by personnel or representatives of Contractor as herein defined and located within physical proximity to provide response levels deemed acceptable to Owner and without additional charge for any offending components.
- D. Contractor shall provide the following response times for all malfunctioning equipment:
 - 1. Twenty-four (24) hours or less for matters that render twenty percent (20%) or more of the system unable to maintain normal functionality.
 - 2. Two (2) business days for matters not meeting the above criteria.
 - 3. Response time shall be measured from the time Contractor is notified by Owner to the time work is begun to resolve the matter.
- E. System Warranty shall commence on date of acceptance by Owner. Delivery to work site of materials, physical removal from packaging, issuance of Contractor documents including, but not limited to invoices and/or packing slips, or any event or documentation, not specifically provided for herein, shall have <u>no</u> effect on Warranty or System Acceptance by Owner and/or Designer.
- F. Bidder shall provide current annual maintenance contract pricing for recommended maintenance programs for all equipment following the specified and included period as an alternate. This information will be considered by Owner and Designer as part of the bid evaluation process.
- G. MANDATORY ALTERNATE
 - 1. Bidder shall provide alternate to include 5-year warranty for which all terms and conditions shall remain the same, but the term is 5 years rather than the base bid term of 3 years.

1.03 STORAGE OF MATERIALS

- A. All materials shall be secured when not in use by the Contractor.
- B. It shall be the Contractor's responsibility to secure all equipment including material to be installed as part of the contract. No changes shall be made to the contract due to loss or theft of equipment and/or materials not officially accepted by the Owner.
- C. Formal receipt of the materials shall not be completed by the Owner until completion of project closeout. The Contractor shall be responsible for all equipment until time of closeout as provided for herein.

1.04 SUBMITTALS

- A. Submittals shall consist of, but not be limited to, technical cut sheets and detailed information pamphlets on all components of the system to be installed. All cut sheets and submittals shall be distinctly marked to highlight the actual part number of the item being submitted for approval with Bid.
- B. Shop drawings and diagrams shall be submitted by Bidder for approval by Designer with Bid.
 - 1. Shop drawings and diagrams shall show all data relating to structural, electrical, wiring, cross connect, interconnect, equipment arrangement/layout, and any other information deemed significant by the Designer.
 - 2. No work constituting final installation shall be commenced until after approval of shop drawings by Designer.
- C. Contractor shall provide proof of manufacturer support by photocopy of certification and letter of support from major component manufacturers for this specific project with Bid.
- D. Equipment or material installed for this project that does not have an approved submittal associated with it, will be removed and replaced with acceptable equipment or material as defined by the Designer. All replacement costs including, but not limited to material and labor, shall be the sole responsibility of the Contractor.
 - 1. The Owner and/or Designer may notify Contractor of any offending situations under this provision allowing Contractor up to forty-eight (48) hours to correct the situation prior to taking other corrective action.
 - 2. The Owner reserves the right to replace unapproved materials and deduct the costs of doing so as defined herein from any amounts that may be due, or become due Contractor.
- E. The Contractor shall submit within ten (10) calendar days after the Notice to Proceed, a schedule that reflects the sequence of activities of the contractor's approach to the execution of and completion of the work. The schedule shall be broken into work areas to provide for a clear identification of the planned progress of the work. Included in the schedule will be a list of tasks with list of deliverables and the percentage of work completed. This schedule shall coincide with progress payments applications dates and projected amounts. All durations shown will be in working days. <u>Microsoft Project</u> is the software of choice for this schedule. The timeframe described in the Contractor's Schedule shall represent the Contractor's plan for organizing, directing, managing, controlling, staffing and executing the work required by the Contract Documents. Owner will rely on such schedules to coordinate and otherwise plan related work of Owner personnel, other separate contractors, or the Owner's routine daily work.

1.05 REFERENCE SPECIFICATIONS

- A. All work, products, and materials shall conform with the following standards as applicable for the intended use:
 - 1. EIA/TIA Commercial and Administration Standards
 - 2. NEC
 - 3. IEEE 802
 - 4. IETF RFCs
 - 5. FCC All Applicable Rules and Regulations
 - 6. UL
 - 7. MOSHA Safety Standards

1.06 CONTRACTOR

- A. The Contractor shall accept complete responsibility for the installation, certification and support of the system. Contractor shall be an authorized vendor of all major components.
- B. All work shall be performed and supervised by Project Managers, Engineers and/or Technicians who are qualified to install system and perform related tests as recommended by the manufacturer and in accordance with the manufacturer's best practices and methods.
- C. Project Managers, Engineers and Technicians employed on this project shall be properly and fully trained and qualified by the manufacturer on the installation and testing of the equipment and systems to be installed.
- D. The Contractor shall have a proven track record in video monitoring system configuration and installation. This must be shown by the inclusion of references of at least three (3) projects involving the installation of similar systems completed by the Contractor in the prior two (2) years on unaltered forms with the sealed Bid as provided herein. Bid Form(s) may be duplicated as required in order to provide adequate space to list required number of reference installations for each division Bidder is responding to.

PART 2 - PRODUCTS

2.01 MANUFACTURERS

A. Acceptable Manufacturers (In alphabetical order):

- 1. AVIGILON
- 2. AXIS COMMUNICATIONS
- 3. HANWHA
- 4. Or approved equal
- 2.02 Supply most current version of all products provided.
 - A. Manufacturer shall have five (5) years of experience and history manufacturing similar products to those specified.
 - B. Proposed components shall have been field tested and proven in actual use.
 - C. Prior and/or old versions of products, unless specifically approved and documented by Designer and/or Owner shall not be acceptable.
 - D. In cases where a newer version of hardware or software is available at the time of installation, Contractor shall request clarification from Designer on which version is to be used.
- 2.03 Furnish only new, first-class quality materials and equipment.
- 2.04 System shall be comprised of fully interoperable components including, but not limited to, camera licenses (which shall be installed on Owner's existing centrally located servers), Ethernet attached cameras, camera mounting brackets and housings, patch cords and all other necessary components integrated into a common working system.
- 2.05 CAMERAS
 - 1. Interior/Outdoor Multi Sensor Hi-Res (270-360)
 - a. Axis Q6100-E or Avigilon/Hanwha Equal.
 - b. Activity/motion detection
 - c. H.264 Compression
 - d. Motion JPEG Compression
 - e. IEEE power over Ethernet 802.3at compliance
 - f. Internal image memory for motion-based buffering
 - g. Cameras shall be installed in integrated, tamper and impact resistant, environmentally controlled dome enclosure meeting or exceeding the following requirements:

- 1. Camera shall be rated for indoor or outdoor use.
- 2. Optically correct acrylic or polycarbonate lower dome with integral UV protection.
- 3. Dust and water protection based on EN60529 standard of IP66.
- 4. Optically correct acrylic or polycarbonate lower dome with light loss not greater than 11.5 f-stops and integral UV protection.
- 5. Impact resistant with capability to withstand repeated multiple blunt impact forces up to 100 foot-pounds.
- 6. Camera shall include all necessary mounting hardware and accessories for a fully supported installation based on the indicated locations found in Appendix A.
- 2. Interior/Outdoor Multi Sensor Hi-Res (180-270)
 - a. Axis Q3819-PVE or Avigilon/Hanwha Equal.
 - b. Activity/motion detection
 - c. H.264 Compression
 - d. Motion JPEG Compression
 - e. IEEE power over Ethernet (802.3at) compliance
 - f. Internal image memory for motion-based buffering
 - g. Cameras shall be installed in integrated, tamper and impact resistant, environmentally controlled dome enclosure meeting or exceeding the following requirements:
 - 1. Optically correct acrylic or polycarbonate lower dome with integral UV protection.
 - 2. Integral sun shroud where installed outdoors
 - 3. Impact resistant with capability to withstand repeated multiple blunt impact forces up to 100 foot-pounds.
 - 4. Camera shall include all necessary mounting hardware and accessories for a fully supported installation based on the indicated locations found in Appendix A.
- 3. Single Sensor-Panoramic

- a. Axis M3057-PLR-Mk II or Avigilon/Hanwha Equal.
- b. Activity/motion detection
- c. H.264 Compression
- d. Motion JPEG Compression
- e. IEEE power over Ethernet 802.3at compliance
- f. Internal image memory for motion-based buffering
- g. Cameras shall be installed in integrated, tamper and impact resistant, environmentally controlled dome enclosure meeting or exceeding the following requirements:
 - 1. Optically correct acrylic or polycarbonate lower dome with integral UV protection.
 - 2. Impact resistant with capability to withstand repeated multiple blunt impact forces up to 100 foot-pounds.
 - 3. Camera shall include all necessary mounting hardware and accessories for a fully supported installation based on the indicated locations found in Appendix A.
- 4. Single Sensor-Standard
 - a. Axis M3085-V or Avigilon/Hanwha Equal.
 - b. Activity/motion detection
 - c. H.264 Compression
 - d. Motion JPEG Compression
 - e. IEEE power over Ethernet 802.3at compliance
 - f. Internal image memory for motion-based buffering
 - g. Cameras shall be installed in integrated, tamper and impact resistant, environmentally controlled dome enclosure meeting or exceeding the following requirements:
 - 1. Optically correct acrylic or polycarbonate lower dome with integral UV protection.
 - Impact resistant with capability to withstand repeated multiple blunt impact forces up to 100 foot-pounds. VIDEO MONITORING SYSTEM 28 20 00 - 61

- 3. Camera shall include all necessary mounting hardware and accessories for a fully supported installation based on the indicated locations found in Appendix A.
- B. Ethernet cameras shall properly and acceptably communicate over, and attach to, Owner's standard Ethernet communications network provided by others and be powered by use of IEEE 802.3at compliance.
- C. Cameras shall conform to and/or support the following certifications, features, standards and/or protocols:
 - 1. Secure network access incorporating user ID and password protection
 - 2. NTP
 - 3. SNMP
 - 4. FCC Part 15 Subpart B Class B
 - 5. Underwriters Laboratories Listed
- D. IEEE 802.3 (Ethernet) UTP eight (8) pin modular connector.
- E. Each camera shall be provided with an appropriate license for operation with the Video Monitoring and Control Software system bid by Contractor and shall include the warranty provisions for continual operation and support for the period described herein.
- F. All cameras and/or camera enclosures shall be firmly and securely mounted to finished ceiling, wall, or other surfaces as required and/or specified herein to maximize coverage and minimize tampering potential. Bidder shall provide, in base bid, all mounting materials and labor to comply with mounting conditions documented herein.

2.06 ALLOWANCES

- A. Contractor shall include allowances for equipment and/or other contract service reimbursements as required below in base bid lump sum amount(s). Equipment and/or contract services shall be provided and sourced at Owner's discretion and convenience with full cooperation by Contractor, and paid for from successful bidder's contract in the amount(s) provided for herein. Any allowance amount proving to be excessive for the intended equipment and/or contract services shall be credited to the Owner against contract payment requests.
 - 1. Allowance shall be made in the amount of \$50,000 for contract services related to renovation and configuration of necessary infrastructure upgrades at the Owner's sole discretion.

2. Allowance shall be made in the amount of \$25,000 for contract services related to configuration and/or adjustment of necessary infrastructure modification at the Owner's sole discretion.

PART 3 - EXECUTION

3.01 PREPARATION

- A. Contractor shall conduct detailed walk-through examination with Designer, Construction Manager and Owner verifying equipment and material locations as well as mounting, view and placement requirements prior to commencement of other installation activities.
- B. Owner and Designer shall approve a written final installation plan provided by Contractor prior to commencement of installation activity.
- C. Contractor shall ensure all submittals and shop drawings have been provided to, and approval has been obtained from Designer prior to commencement of any final installation activities.

3.02 INSTALLATION

- A. Contractor shall be familiar with the environment where work will be done as specified herein and make every reasonable effort to minimize interference with Owner's or other contractor's activities.
- B. Work Areas shall be cleaned at the end of each day. All debris shall be cleared, removed and disposed of in an approved container for the site. All equipment and tools shall be removed from common areas and stored in approved, secure storage locations. Any work that may impede the general use of the space and/or other contractor's work and cannot be removed shall be flagged and cordoned off by the Contractor prior to their departure.
- C. All equipment and materials shall be installed in a neat and workmanlike manner. Best practices installation principles shall be used throughout the project.
- D. The Contractor shall furnish, set in place, and install all equipment necessary for a fully compliant and operational system as specified herein. The installation process includes, but is not limited to the following:
 - 1. Inventory receipt of all components and equipment.
 - 2. Storage of all equipment and components until such time those items are installed according to the specifications.
 - 3. Transport equipment to the Owner's installation location(s).

- 4. Assemble, install, configure and test all equipment and components, maintaining accurate inventory records and status documents and discarding packaging.
- 5. Carefully aim and focus each system camera to meet Owner's required views and focal points.
- 6. Collect all information necessary to accurately program all system devices to the Owner's intended use and need.
- 7. Label all system devices as may be appropriate and required by Owner and Designer.
 - a. Owner will provide appropriate asset tags for all cameras in the project. Contractor shall ensure the tags are permanently affixed to the cameras in/on locations coordinated with the Owner. Tag numbers along with other inventory records for the installation shall be documented as specified herein.
- 8. Complete end user and system administrator training programs as specified herein.
- 9. Work shall be performed to meet local codes and industry standards including proper grounding and bonding of installed equipment.
- 10. Work includes extending Ethernet from installed equipment, as required, to Owner identified connection outlets at all locations.
 - a. Work includes supply and connection of Category 6 Ethernet patch cables. Cables for some cameras may be in air plenum spaces, above finished ceilings, or in other ways require special care and suitable tools to complete.
 - b. Patch cables at camera location shall not exceed twenty-five (25) feet in length.
 - c. Patch cables at wire closets for cross connection to Owner's existing Ethernet switching infrastructure shall not be excessive in length, but be installed and routed to efficiently reach each connection point with reasonable and adequate slack for efficient "clean" access and ongoing maintenance.
 - d. Contractor shall cross connect and report back switch port locations back to Owner for programming as necessary.
 - e. Patch cables color shall be of a color directed by Owner.
- 11. Camera mounting and penetrations:

- a. Where cameras will be mounted on interior or exterior walls, Video Monitoring Contractor shall be responsible for making final penetration to extend provided patch cable from data cabling provided by Others.
- b. In locations where new data cabling will be provided, low voltage cabling contractor shall be responsible for installing cabling to adjacent area for connection to camera device.
- c. Where penetrations are made through fire rated walls, Contractor shall be responsible for supplying appropriate fire stop material.
- E. Additional and Specific Requirements for New Camera in New Location
 - 1. Contractor shall install all new cameras in locations indicated on appendices and detailed in related installation sections herein, and/or as directed by Owner and Designer. New equipment shall be installed and mounted to facilitate desired views and focal points.
 - 2. Contractor shall use care and employ best industry practices to ensure mounting of new equipment is professional and appropriate.
- F. Additional and Specific Requirements for New Camera in Existing Location
 - 1. Contractor shall remove existing camera equipment associated with units that are in the way of new camera installation. Work to remove existing cameras shall include, but not be limited to, bracket removal, cable removal where cable is non-compliant with new camera install and actual camera equipment.
 - a. Any analog cameras and accessories shall be removed and disposed of by Contractor.
 - 2. Contractor shall install all new cameras in locations indicated on appendices and detailed in related installation sections herein, and/or as directed by Owner and Designer.
 - 3. Contractor shall use care and employ best industry practices to ensure mounting of new equipment professionally and appropriately restores the surface and location vacated by prior equipment to the best possible condition.
 - 4. All equipment removed from existing locations shall be properly disposed of by Contractor.

G. DEMOLITION

1. Contractor shall remove and dispose of all abandoned devices, including but not limited to, existing analog encoders, accessories and DVR devices.

H. Sites of Work:

- Administration Center / MacDonald Elementary School 5201 County Line Road Casco Township, Michigan 48064
- Anchor Bay High School 6319 County Line Road Fair Haven, Michigan 48023
- Aquatic Center
 52401 Ashley
 New Baltimore, Michigan 48047
- Ashley Elementary
 52347 Ashley
 New Baltimore, Michigan 48047
- Early Childhood Center
 52680 Washington Street
 New Baltimore, Michigan 48047
- Great Oaks Elementary 32900 24 Mile Road Chesterfield Township, Michigan 48047
- Lighthouse Elementary 51880 Washington Street New Baltimore, Michigan 48047
- Lottie Elementary 33700 Hooker New Baltimore, Michigan 48047
- 9. Maconce Elementary 6033 Church Road Ira, Michigan 48023
- Maintenace / Transportation / Operations 51890 Washington New Baltimore, Michigan 48047
- 11. Middle School North52805 Ashley StreetNew Baltimore, Michigan 48047

- 12. Middle School South18650 SugarbushNew Baltimore, Michigan 48047
- 13. Naldrett Elementary47800 SugarbushNew Baltimore, Michigan 48047
- I. It shall be the responsibility of the Contractor to repair or replace any damage done to the structure of finishes in the building by the Contractor. If in the course of work, Contractor damages, marks or misplaces any surfaces or access plates/panels the Contractor shall repair and/or replace the surface, plate or panel to the original condition.
 - 1. Final determination as to the damage condition and/or repair/replacement fitness of any surface, plate or panel shall be the sole responsibility of the Designer.
 - 2. The building and work area shall be returned to its original condition prior to final sign off of the project.
- J. Following installation and system "turn-up", but prior to final acceptance of the system, Contractor shall conduct follow-up interviews with Owner identified administrators and staff to review system functionality, suitability and confirm feature and program fitness for Owner applications.
 - 1. Follow-up interviews shall be fully documented by Contractor and submitted to Owner for approval.

3.03 TESTING

- A. In an effort to ensure a smooth "turn-up" of the new system Contractor shall submit to a thorough testing process as defined herein prior to cut-over.
- B. Prior to requesting testing by Designer, the Contractor shall use adequate means to assure the Work is completed in accordance with the specified requirements, meets the owner's specific application requirements and is ready for functionality and integrity testing.
- C. Testing Procedures
 - 1. Prior to system "turn-up", Contractor shall submit a written request to Designer indicating they have completed full and final configuration of the system, and are ready to have system integrity and functionality tested.
 - 2. Within reasonable time after receipt of request, Designer will provide a test schedule and coordinate testing date(s) with Owner and Contractor.

- 3. Should Designer determine the Work is not acceptably configured or not of adequate integrity:
 - a. Designer promptly will so notify Contractor, giving reasons therefore and providing sufficient details to allow Contractor to make corrective actions.
 - b. Contractor shall then expeditiously remedy the deficiencies and notify Designer in writing when ready for re-testing.
 - c. Designer will schedule re-test of the Work.
 - d. Excessive re-testing of Work may result in fees being assessed Contractor.
- 4. Should Designer and Owner concur the Work is configured properly and system integrity is as required:
 - a. Designer will review Contractors detailed "turn-up" plan, and upon finding it acceptable issue a memorandum of Testing Completion to Owner and Contractor after which system "turn-up" can proceed.

3.04 DOCUMENTATION

- A. Contractor shall, throughout the completion of the project, provide Owner a file storage system that shall include all necessary equipment, including if reasonably required, file drawers, folders, dividers, etcetera, to contain all as-built drawings, Owner manuals of all equipment installed, warranty and maintenance information and other information the Contractor, Designer and/or Owner deem necessary. Documentation shall also be provided in a digital format in file formats and on media as specified by Owner and/or Designer.
- B. Contractor shall be responsible for providing thorough, timely documentation on all hardware, software. Documentation shall include, but not be limited to:
 - 1. Equipment description.
 - 2. Equipment make.
 - 3. Model number.
 - 4. Serial Number
 - 5. MAC Address
 - 6. Asset Tag Number
 - 7. Software release.

- 8. Date installed.
- 9. Manufacturer's warranty.
- 10. Maintenance contract terms.
- 11. Verification of maintenance contract engagement.
- 12. Telephone numbers for service and support.
- 13. Detailed technical support and service procedure instructions.
- 14. All product (hardware and software) manuals and manufacturer supplied documentation, including, but not limited to owner manuals, system administrator manuals and configuration guides. Where number of duplicate copies for particular manual or documentation item could be reasonably considered excessive, Contractor shall request direction from Owner and Designer.
- 15. Photocopy of original invoice listing make and model for all components and equipment from individual manufacturer(s), distribution source(s), or authorized agent(s) to establish manufacturer warranty start date for potential use after end of contract warranty provisions.
- 16. Contractor shall label all cameras with mechanically printed label as specified by Owner and/or Designer.
- 17. CAD as built drawings for each building.
- 18. System Configuration Report.
- 19. Complete inventory of installed hardware and system software.

3.05 TRAINING

- A. Training shall be conducted at the Owner's discretion and at times and places convenient to Owner personnel. Prior to any training being conducted, Contractor shall provide Owner and Designer with detailed training syllabus and schedule for proposed training event. Compliant syllabus and schedule shall be provided at least ninety-six 96 hours in advance. Owner reserves the right to postpone training if syllabus and/or schedule submitted are deemed inadequate. Training shall not be conducted until such time a syllabus and schedule submitted by Contractor are found to be acceptable to Owner.
- B. Contractor shall provide User/Operator Level Training for the Owner designated system operator(s). Owner shall designate up to (25) operators to be trained. Training shall be a minimum of one (1), two (2) hour sessions in length, conducted at two (2) different times at the convenience of the Owner personnel, and of sufficient duration

to satisfactorily complete training on all system administration functions including, but not limited to:

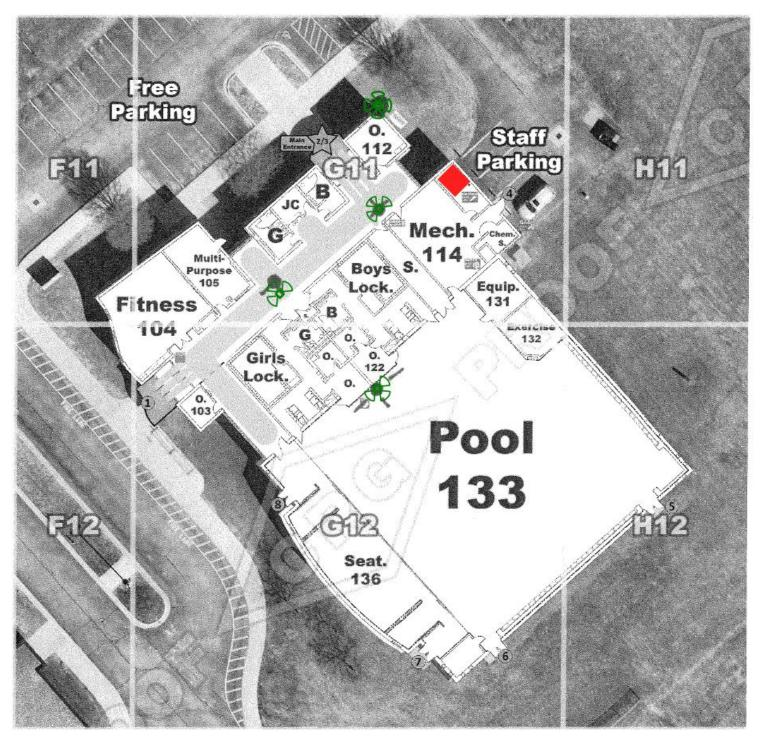
- 1. View live video from camera(s) identified to be of interest.
- 2. View stored video from camera(s) identified to be of interest, from a range of time in history.
- 3. Zoom stored video to better identify or better review visual details of portions of video of interest.
- 4. Review historical video to watch a historical event such as damage to property after normal hours of operation.
- C. Contractor shall provide physical on-site training for the Owner designated system administrator(s). Owner shall designate up to Four (4) system administrators to be trained. Training shall be a minimum of one (1), four (4) hour session(s) in length, at the convenience of the Owner personnel, and of sufficient duration to satisfactorily complete training on all system administration functions including, but not limited to:
 - 1. Add, remove and reconfigure cameras on system.
 - 2. Basic configuration and system administration of the installed system
 - 3. Basic trouble shooting of the installed system and components including diagnostic and problem resolution actions.
 - 4. System back-up and restore functions and procedures for all system parameters and configurations.
 - 5. Review of system alerts, logs and monitoring of configuration parameters including, but not limited to, configuration changes and device status.
 - 6. System database updates and maintenance.
 - 7. Review standard system reports

3.06 SCHEDULE, MEETINGS AND PLANS

- A. Schedule
 - 1. Post bid Interviews: Week of April 22, 2024
 - 2. Contractor Chosen: Week of April 29, 2024
 - 3. Work Commences: June 2024
 - 4. Substantial Completion of Project: September 2024

- 5. Project Close-out: October 2024
- B. Planned sequence of operations shall be established by the Contractor within the guidelines established by the Owner, as required herein and as required to meet schedules.
- C. All work shall be coordinated with Owner's construction manager on site.
- D. Project progress meetings shall be held, but not limited to, weekly at a site and time identified as convenient for Owner and as required herein. Meetings will be attended as required herein.

END OF SECTION



Symbol Legend

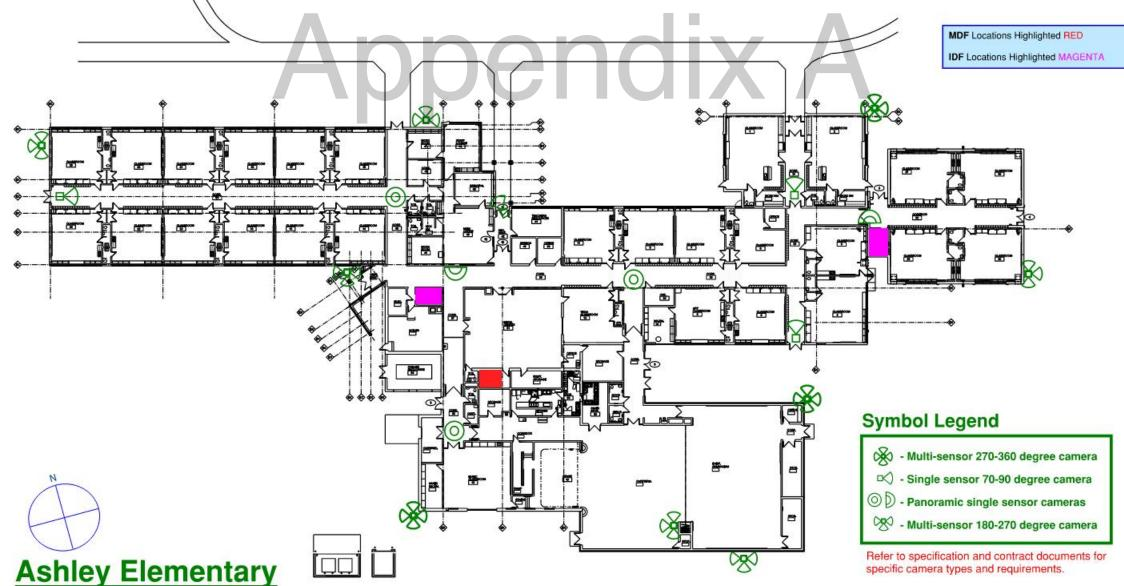


Refer to specification and contract documents for specific camera types and requirements. MDF Locations Highlighted RED IDF Locations Highlighted MAGENTA

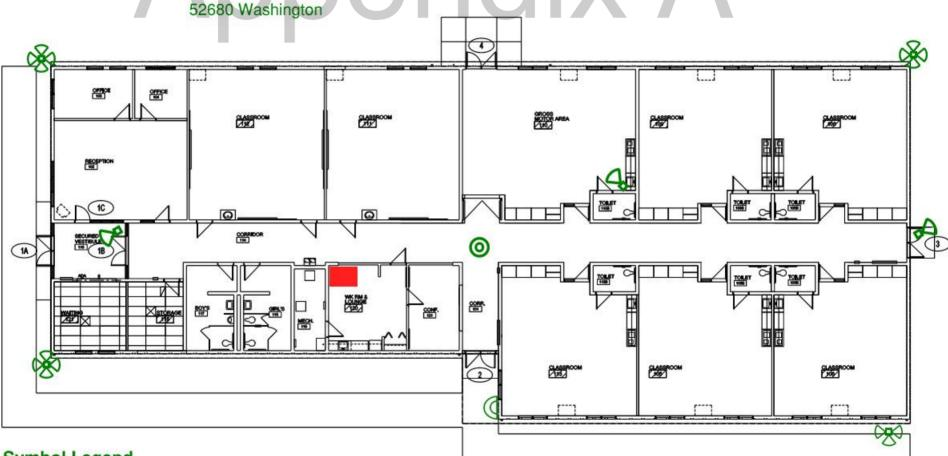
Appendix A

Aquatic Center

Pg. 1 of 14



Early Childhood Center



Symbol Legend

- → Multi-sensor 270-360 degree camera
- ◎ D Panoramic single sensor cameras
- 🛞 Multi-sensor 180-270 degree camera

Refer to specification and contract documents for specific camera types and requirements.

MDF Locations Highlighted RED IDF Locations Highlighted MAGENTA

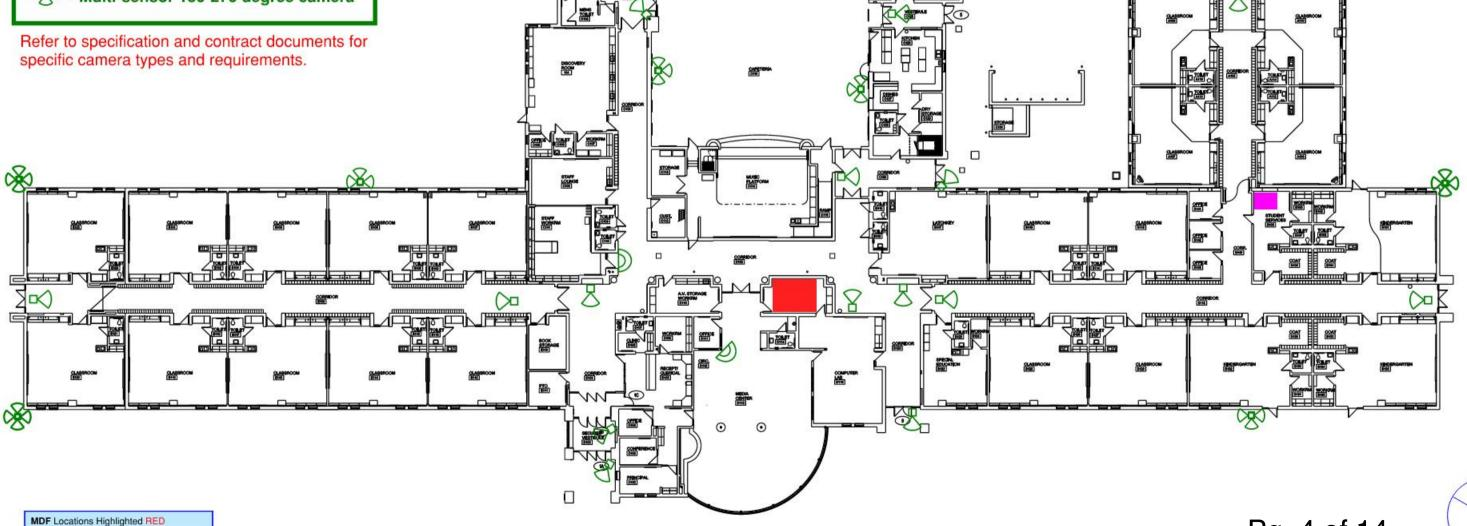
Pg. 3 of 14



Great Oaks Elementary

Symbol Legend






IDF Locations Highlighted MAGENTA

Pg. 4 of 14

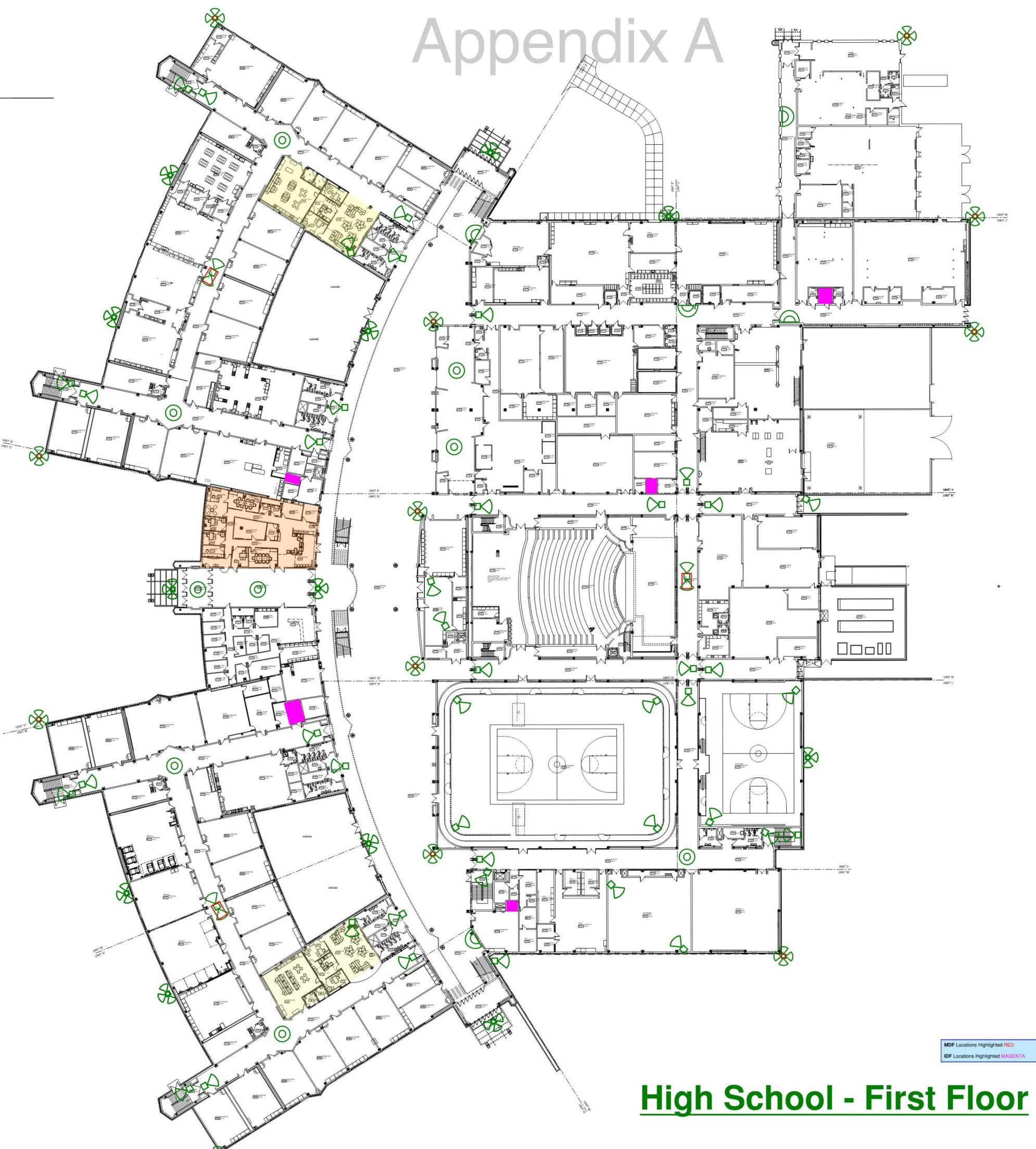


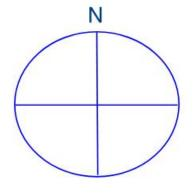
PHASING LEGEND



PHASE 2-A FINISH AUGUST 31, 2024

PHASE 2-B FINISH AUGUST 31, 2024





Pg. 5 of 14

 NT W)

Symbol	Legend



Refer to specification and contract documents for specific camera types and requirements.

Note: Three (3) additional cameras are to be installed in the basement corridor for video coverage of that space.






OVERALL PHASING PLAN GROUND FLOOR AUDIT Q#371249

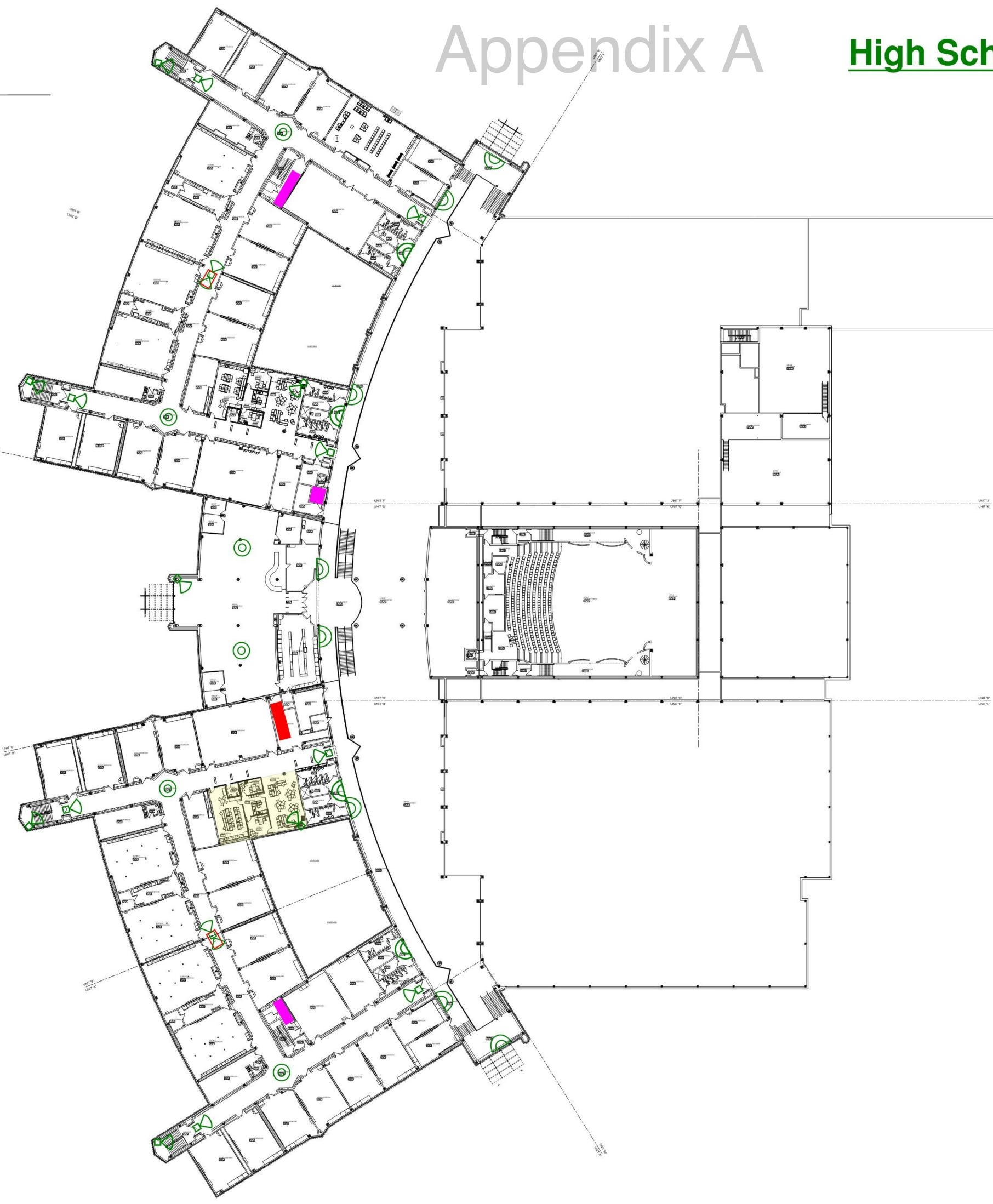
NBS	commercial interiors						
2595 BELLINGHAM TROY, MI 48083 (248) 823-5400 FAX: (248) 823-5401 WWW.YOURNBS.COM							
NCIDQ SEAL:							
GENERAL NOTES: NOT FOR CONSTRUCTION							
OF OTHERS. ALL FURNITRUE & DESIGN DR/	AL & ELECTRICAL ENGINEERING IS THE RESPONSIBILITY						
COPYRIGHT AND OTHERWISE FINAL FURNTIURE FIT & PLACE DUE TO CONSTRUCTION CHAM	ITTEN CONSENT OF NBS. ALL COMMON LAW RIGHTS OF ARE HEREBY SPECIFICALLY RESERVED. EMENT IS SUBJECT TO ANY VARIATION FROM THIS PLAN NGES, FIELD CONDITIONS, MATERIAL DIFFERENCES OR						
IF NBS DID NOT DESIGN THIS F THE DESIGN, SPECIFICATION (Y REASON WITH NOTIFICATION TO NBS. PROJECT, NBS DOES NOT ASSUME RESPONSIBILITY FOR OF PARTS OR APPLICATION OF PRODUCTS INCLUDED IN PONDED TO THE PRICING REQUEST FOR THE						
APPROVED BY:	DATE:						
	APPROVED AS NOTED						
11/20/23	PRELIMINARY						
01/04/24	REVISION						
01/16/24	AUDIT						
OWNER:							
DISTRIC	HIGH SCHOOL RENOVATIONS						
PROJECT FOLDER:	231582						
HEDBERG ORDER #	t: TBD						
ACCOUNT MANAGE							
DESIGNER:	S. MAZZARA M.GREEN						
PROJECT MANAGE							
DRAWING:							
OVERALL PLAN							
DRAWING NUMBER:							
IF	ID-3 1						

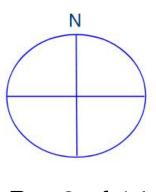
PHASING LEGEND



PHASE 2-A FINISH AUGUST 31, 2024







Pg. 6 of 14

High School - Second Floor

Symbol Legend

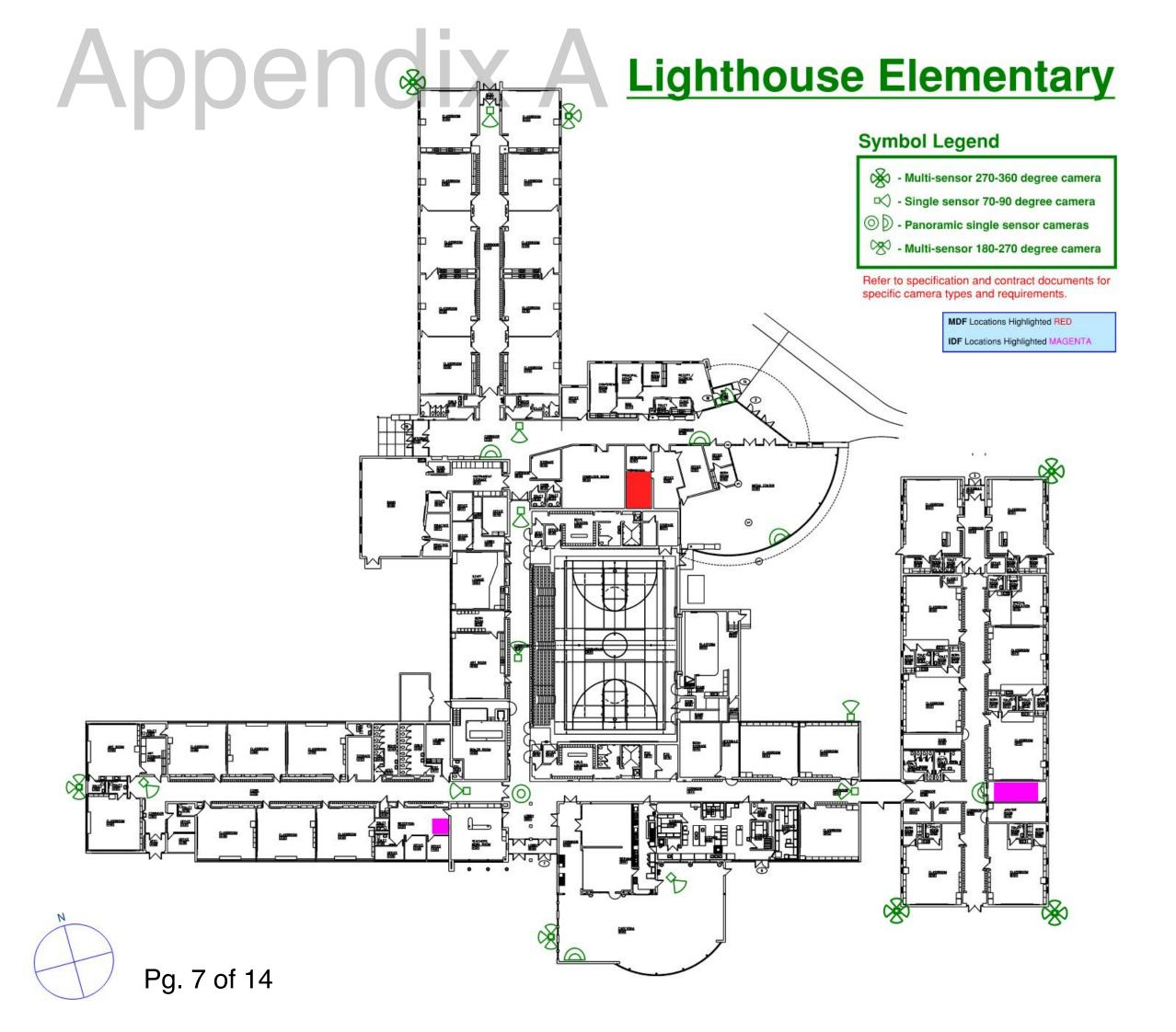
- 🛞 Multi-sensor 270-360 degree camera
- Image: Single sensor 70-90 degree camera
- Panoramic single sensor camera
- Solution Multi-sensor 180-270 degree camera

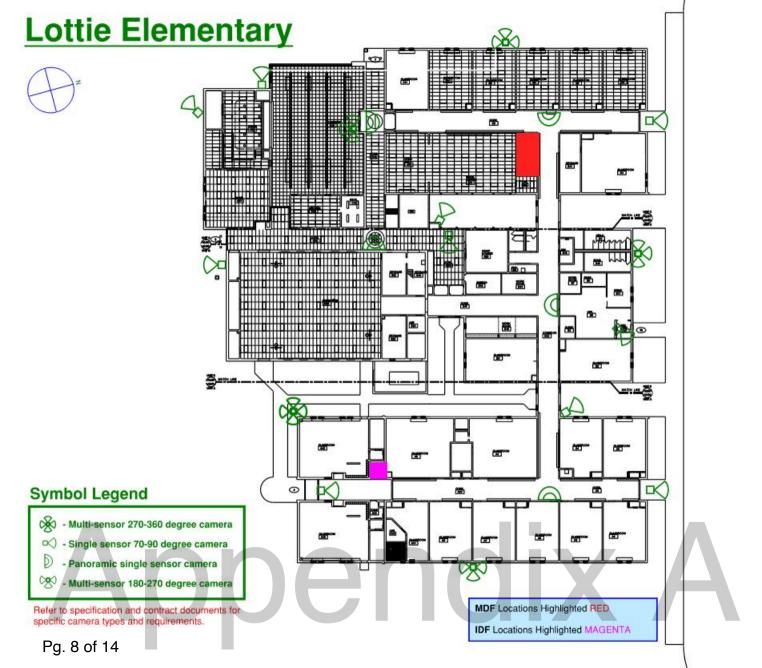
Refer to specification and contract documents for specific camera types and requirements.

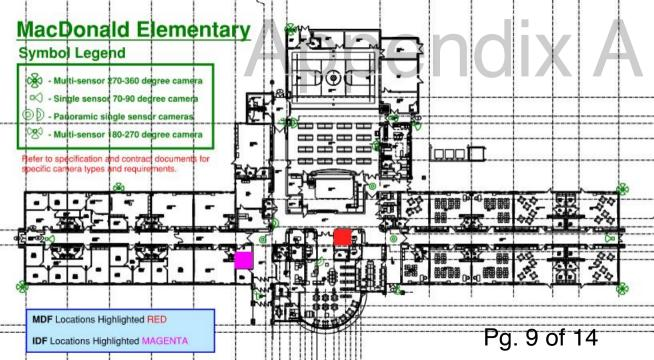
MDF Locations Highlighted RED IDF Locations Highlighted MAGENTA

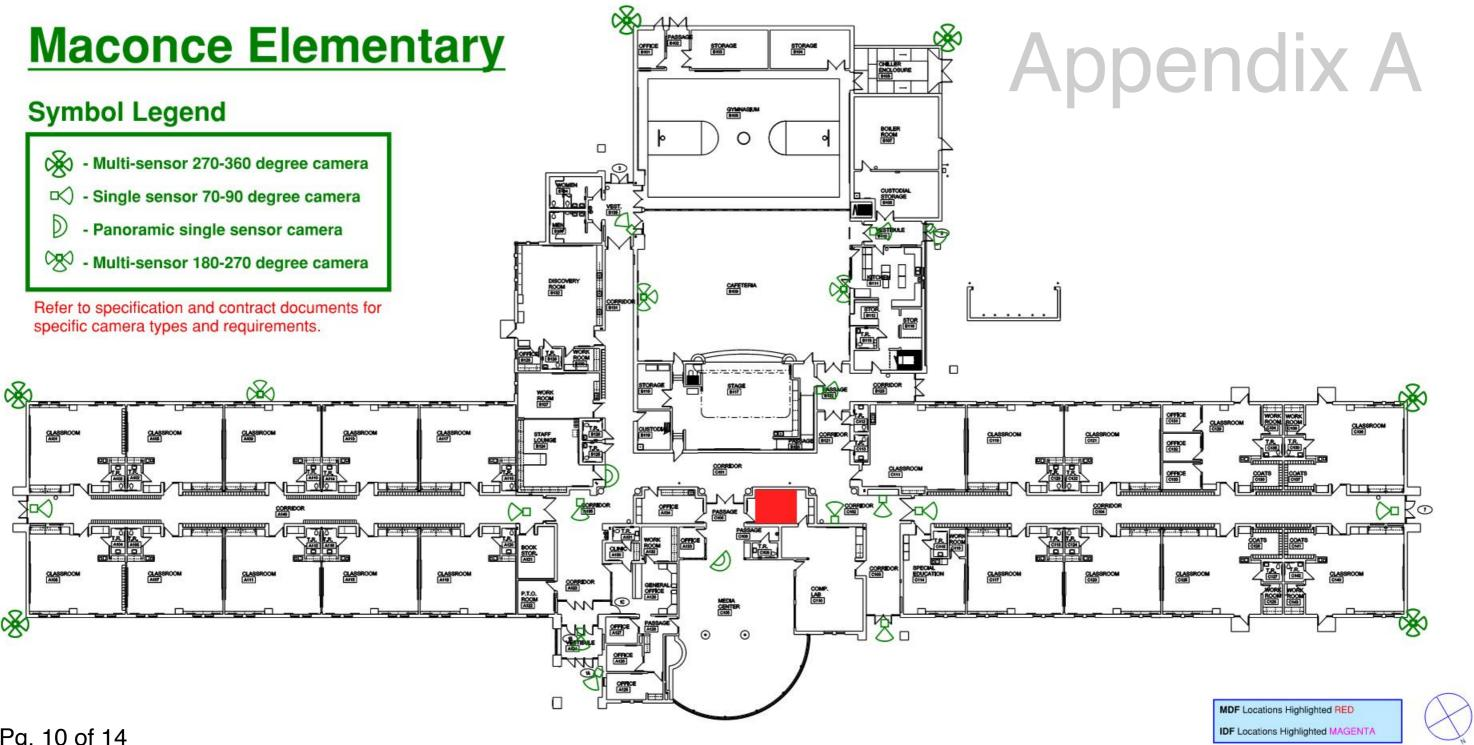
> OVERALL PHASING PLAN SECOND FLOOR AUDIT Q#371242

NBS	commercial interiors
	AM TROY, MI 48083 FAX: (248) 823-5401
WWW.YOURNBS	
OF OTHERS. ALL FURNITRUE & DESIGN DRA BE MAKE WITHOUT PRIOR WRI COPYRIGHT AND OTHERWISE A FINAL FURNTIURE FIT & PLACE DUE TO CONSTRUCTION CHAN CHANGES REQUIRED FOR ANY IF NBS DID NOT DESIGN THIS P THE DESIGN, SPECIFICATION C	AL & ELECTRICAL ENGINEERING IS THE RESPONSIBILITY WINGS ARE IN CONFIDENCE & DISSEMINATION MAY NOT TTEN CONSENT OF NBS. ALL COMMON LAW RIGHTS OF ARE HEREBY SPECIFICALLY RESERVED. MENT IS SUBJECT TO ANY VARIATION FROM THIS PLAN (GES, FIELD CONDITIONS, MATERIAL DIFFERENCES OR REASON WITH NOTIFICATION TO NBS. ROJECT, NBS DOES NOT ASSUME RESPONSIBILITY FOR 5P PARTS OR APPLICATION OF PRODUCTS INCLUDED IN PONDED TO THE PRICING REQUEST FOR THE
APPROVED BY:	DATE:
	APPROVED AS NOTED
11/27/23	REVIEW
01/04/24	REVISION
01/16/24	AUDIT
DISTRIC	HIGH SCHOOL RENOVATIONS
PROJECT FOLDER:	23158
HEDBERG ORDER #	: тв
ACCOUNT MANAGE	R: M.DUGAN
DESIGNER:	S. MAZZARA
PROJECT MANAGER	R M.GREEN
DRAWING:	
	'ERALL PLAN



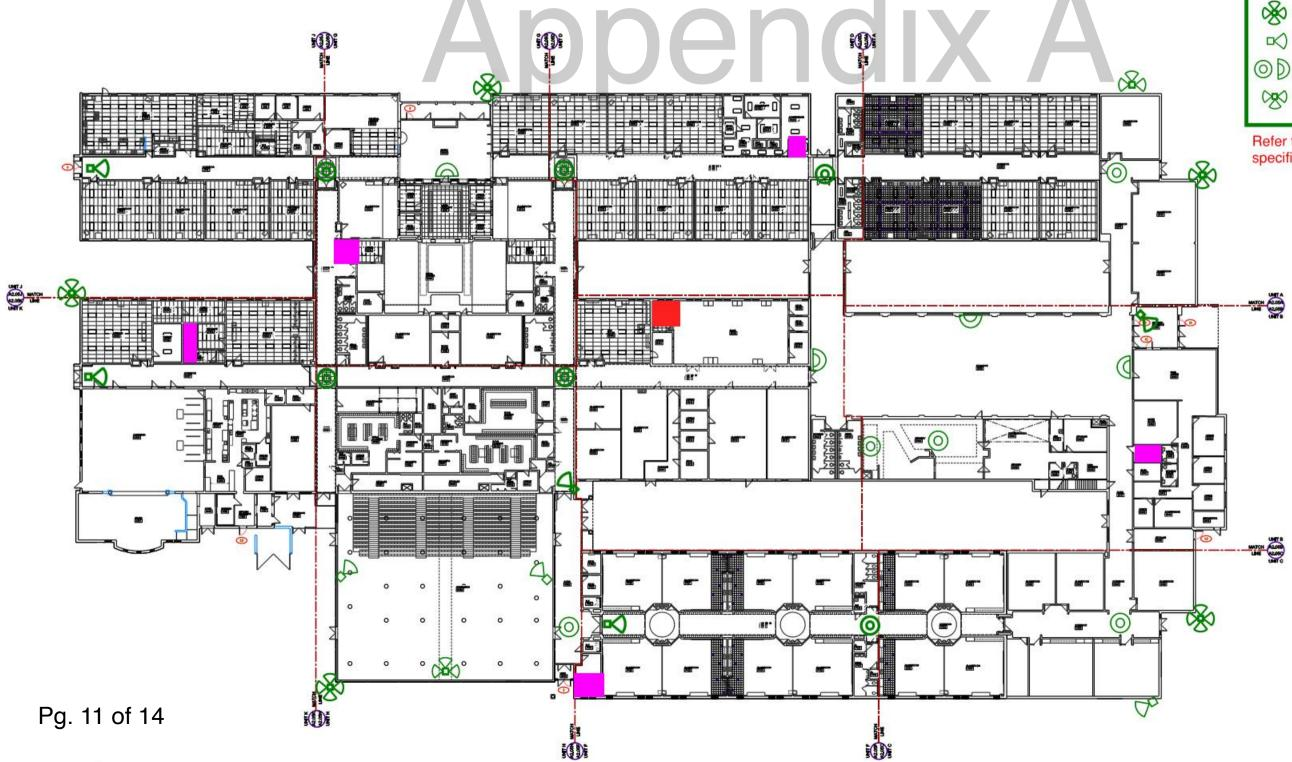






Pg. 10 of 14

Middle School North



.

Symbol Legend



Single sensor 70-90 degree camera

◎ D - Panoramic single sensor cameras

- Multi-sensor 180-270 degree camera

Refer to specification and contract documents for specific camera types and requirements.

MDF Locations Highlighted RED

IDF Locations Highlighted MAGENTA



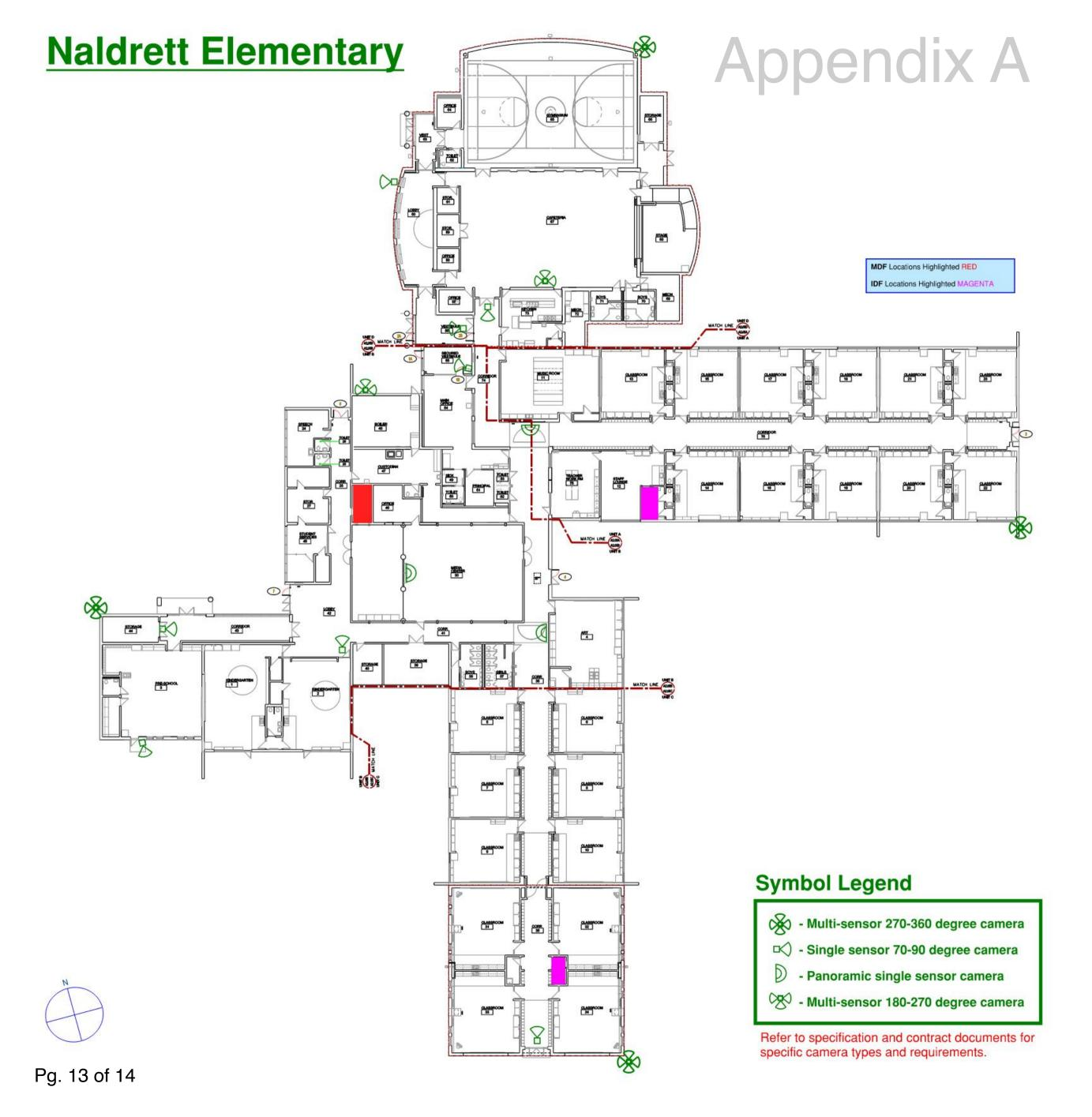


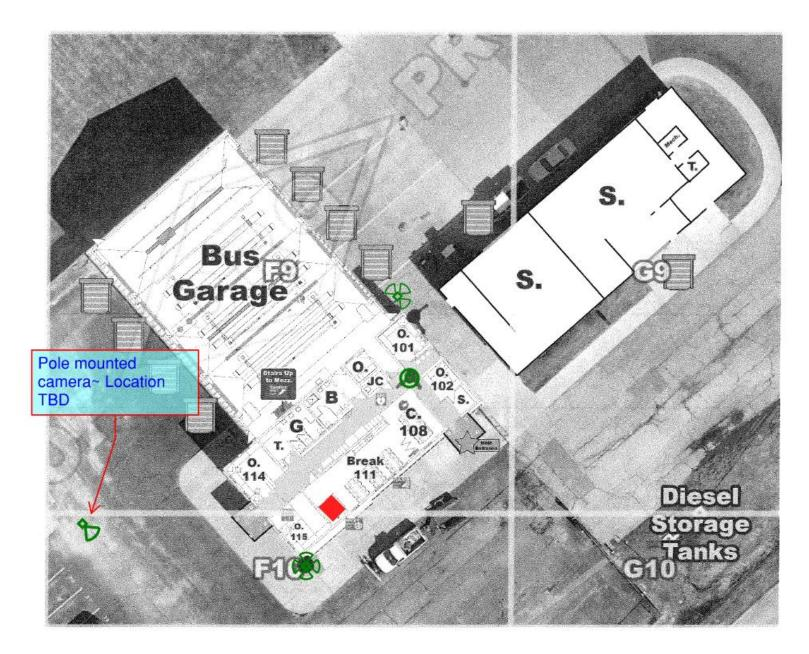
Middle School South



specific camera types and requirements.

Pg. 12 of 14





Symbol Legend

- Multi-sensor 270-360 degree camera
- Single sensor 70-90 degree camera
- D Panoramic single sensor cameras
- 🛞 Multi-sensor 180-270 degree camera

Refer to specification and contract documents for specific camera types and requirements. MDF Locations Highlighted RED IDF Locations Highlighted MAGENTA

Appendix A

Pg. 14 of 14

Transp./ Maint./ Whse.

Appendix B- Camera Schedule

	Multi Sensor Hi- Res. (270-360)	Multi Sensor Hi- Res. (180-270)	Single Sensor~ Panoramic	Single Sensor~ Std.	Total per building:
	AXIS Q6100-E	Q3819-PVE	M3057-PLR Mk II	<u>M3085-V</u>	
Admin./ Sp. Ed./ Macdonald	4	1	7	7	19
Aquatic/ Rec. Ctr.	1	3	0	0	4
Ashley	3	6	5	4	18
Early Childhood/ SACC (52680 Washington)	3	1	1	3	8
Great Oaks	4	5	2	15	26
High School	12	12	33	66	123
Add 3 cameras for basement for HS (1 panoramic, 2 standard) Lighthouse	4	3	1st: 14; 2nd: 18; Bsmnt: 1 6	1st: 45; 2nd: 19; Bsmnt: 2	23
Lottie M. Schmidt	1	4	5	10	20
Maconce	6	3	2	14	25
Maint. Transpo./ Ops./ Whse.	1	1	1	1	4
Middle School~ North	5	2	15	8	30
Middle School~ South	3	2	12	14	31
Naldrett	4	2	3	9	18
Spare camera allocation	1	1	2	2	6
Camera totals by category:	52	46	94	163	355
Overall Total camera count:	355				

Anchor Bay School District Security Renovations